


(201)838-7089

Nov. 30 - Dec. 31, 1985

Vol. 1, No. 10

# Efren Reyes Dominates Sands Regent II



RENO-Efren Reyes smiles broadly with Sands Regent President Pete Cladianos, Jr. during the presentation ceremony of the Sands Regent II. After a first round loss to Chappel (8), Reyes won twelve sessions in a row for the \$10,000 grand prize. In races to nine, he defeated Louie (7), Gray (7), Ito (6), Costanzo (4), Bell (4), Kuykendall (2), Geiler (7), Vickery (4), Medina (0), Crane (5) and Swanson twice 8-2 and 8-5.

# SANDS REGENT II RENO, NEVADA December 3-7, 1985

#### FINAL STANDINGS

#	NAME	AVG.	PRIZE	# NAME	AVG.
1st	Efren Reyes	(.900)	\$10,000	33rd-48th	
2nd	Jay Swanson	(.855)	6,000	Louie Roberts	(.838)
	Wade Crane	(.835)	4,000	Paul Brienza	(.835)
	Danny Medina	(.821)	3,000	Cole Dickson	(.829)
POTENTIAL PROPERTY.	-6th			Danny Jones	(.827)
	Mike LeBron	(.838)	2,000	Roy Futternick	(.819)
	Howard Vickery	(.800)	2,000	John Herron	(.812)
7th.	-8th			Dan D'Imperio	(.800)
	Rich Geiler	(.858)	1,650	Jose Parica	(.798)
	Benny Conway	(.819)	1,650	Rudy Pasqual	(.793)
9th	-12th	1.020	1,000	David Nottingham	(.788)
2011	Ron Rosas	(.855)	1,100	Robert LaBlanc	(.783)
	Danny DiLiberto	(.837)	1,100	Bob Gray	(.782)
	Dan Kuykendall	(.804)	1,100	Louie Lemke	(.782)
	Ismael Paez	(.792)	1,100	Jerry Chappel	(.750)
17+	h-16th	1.7727	1,100	Cecil Tugwell	(.744)
170	Lance Saunders	(.845)	700	Steve Snider	(.671)
		(.833)	700	49th-64th	1.0/1/
	Terry Bell		700	Dan Louie	/ 0011
	Bob Hunter	(.830)		The state of the s	(.881)
174	Mike Ives	(.804)	700	Larry Hubbart	(.856)
1/1	h-24th	1 05/1	700	Lou Butera	(.842)
	Mike Gulyassy	(.856)	300	Jr. Harris	(.817)
	David Howard	(.829)	300	Allen Hopkins	(.814)
	Earl Strickland	(.827)	300	Coyt Chapman	(.789)
	Ernesto Domingue		300	Bill Mielke	(.770)
	Warren Costanzo	(.820)	300	Charles Cosgriff	(.764)
	Joe Salazar	(.818)	300	Mike Danner	(.757)
	Chris MacDonald	(.808)	300	Bob Herchik	(.752)
	Al Winchenbaugh	(.775)	300	Nick Mannino	(.738)
25 ti	h-32nd	The said of		John Armstrong	(.733)
	Bill Incardona	(.887)	100	Clive Gridley	(.720)
	Pete Lhotka	(.831)	100	Ray Martin	(.714)
	Kim Davenport	(.830)	100	Bob Opsahl	(.696)
	Dick Megiveron	(.823)	100	Scott Zimmerman	(.535)
	Ted Ito	(.793)	100	65th-69th	
	Keith McCready	(.784)	100	Steve Shaw	(.746)
	Darrell Nordquis	t(.777)	100	Mark Chapman	(.734)
	Jim Stadler	(.730)	100	Mike Zimmerman	(.733)
				Peter McCoy	(.614)
				William Brown	(.551)

#### ACCU-FACTS

OF THE 361 PLAYERS WHO HAVE PARTICIPATED IN AT LEAST ONE MAJOR 9-BALL EVENT IN 1985, 143 HAVE SHARED \$438,192.00. LAST YEAR, 388 PLAYERS PARTICIPATED AND 123 SHARED \$433,512.00. IN 1985, SEVEN PLAYERS SHARED THE WINNER'S CIRCLE. LAST

YEAR, EIGHT PLAYERS, BUT FOR BOTH YEARS COMBINED, ELEVEN DIFFERENT PLAYERS WON THE TWENTY-FIVE MAJOR 9-BALL TOURNAMENTS.

# 1 Loss + 12 Wins \$10,000

After a first round loss, Filipino Efren Reyes won the next twelve matches in a row to snap off the Sands Regent II \$10,000 first prize. Of the twenty-six .900's, Reyes shot seven of them.

The event was produced by The Great American Tour and The Keystone Cue and Cushion. It was promoter Gene Stary's second and most successful casino event to be hosted by The Sands Regent Hotel & Casino. The Sands added \$20,000 and spread out the \$40,700 purse twenty-four places. The event drew sixty-nine entrants who paid \$300 apiece to participate.

Doug Klisch, with the assistance of his wife Geri, ably directed the well organized event. Hank Pericle kept the flow chart in order while Jay Helfert managed the very capable referees with one assigned to each of the eight Gold Crown III tables. The players chose to rack for themselves so the referees (continued on page 16)

## Notable Matches

This issue we will review a dozen of the Sands Regent II's most exciting matches. The number in parentheses is the player's TPA for that session.

In the classic tradition of Lou Butera (.929), he disposed of Cole Dickson (.833) in thirty minutes 9-2.

Once again the fickle finger of fate played its role after Efren Reyes (.838) took a commanding lead 8-5 over Jerry Chappel (.825). Reyes broke and appeared to be out when he made the seven and scratched. Score 8-6. Next rack, while pocketing the fifth ball, he scratched again. Score 8-7. Chappel broke and ran out which included a kick-in. Score 8-8. During the wire game, Reyes miscued while kicking. Chappel ran four and played safe. Reyes tried to return the safety with a thin hit but missed the whole ball. Chappel took no (continued on page 17)

"Everything for the Pool Player"

#### **TOWNE BILLIARD**

264 E. Blackwell Street Dover, N.J. 07801

Billiard Supply Store 201-366-9829

Call or write for consumer brochure



Arlington John and

Herb Superb

Presents:

ARLINGTON

RECREATION SUPPLY

MIXED 9-BALL OPEN

Co-sponsors:
The Southern California
Billiard Dealers Association
\$5,200 ADDED
\$10,000 TOTAL

32 PLAYER LIMIT First paid - First drawn \$150 ENTRY

February 20-23, '86 Orange Showgrounds San Bernardino

Played on 4½ x 9 new GLOBAL commercial tables with English Super Chrystallate matched balls.

LADIES RECEIVE ONE GAME IN ALL MIXED MATCHES
Tournament (any foul) 9-ball
Race to 9 • LADIES RACE TO 8
DOUBLE BLIND DRAW
12 PLACES PAID

FIRST PLACE \$3,300

2nd \$2,000 5-6th \$500 3rd 1,000 7-8th 400 4th 700 9-12th 300

MATCHES BEGIN AT II A.M.

Spectators: \$7 all day

Final day \$10

For more information call JOHN or HERB at: 714-687-5661

ARLINGTON RECREATION SUPPLY
4445 Tyler Ave., Riverside, CA 92503

Reno	Sco	re	<b>S</b> &	A	C	cu-S	ta	ts /	· VX	9	rages	5	Sands
#	Name	Score	Avg.	#		Name	Score	Avg.	#		Name S	Score	Avg.
SHOW THE STREET	. DiLiberto . Zimmerman		(.842) (.667)	10)		Medina Parica		(.853) (.784)	19)		Davenport Pasqual		(.857) (.721)
The state of the s	. Pasqual . Chapman		(.803) (.762)	100000000000000000000000000000000000000		Roberts Danner		( <b>.916</b> ) ( <b>.</b> 816)	20)		Saunders Cosgriff		(.885) (.705)
300	. Butera . Dickson		( <b>.929</b> ) ( <b>.</b> 833)	12)		Rosas nchenbaugh		(.896) (.692)	21)		Ives LaBlanc		(.853)
MATE TO STATE	. Harris . Chapman		(.879) (.836)	13)		Jones Brown		(.816) (.500)	22)	100000	Herron Megiveron		(.806)
	. Costanzo . Lhotka		(.842)	14)		Paez McCoy		(.825) (.612)	23)		Vickery Opsahl		(.879)
	. Geiler . D'Imperio		(.795) (.828)	15)		DiLiberto Martin		(.840) (.647)	24)		Nordquist Armstrong		(.735) (.702)
	. Ito . Zimmerman		(.826) (.681)	16)		Incardona Hopkins		(.892) (.824)	25)		Stricklan MacDonald		(.869) (.802)
	. Dominguez . Shaw	2 9	(.902) (.750)	17)		Crane McCready		(.829) (.650)	26)		LeBron Louie		(.871) (.852)



18) D. Kuykendall

L. Hubbart

9 (.797)

8 (.833)

# 9~BALL HANDICAP TOURNAMENTS

Tuesdays & Thursdays

9 (.864)

4 (.784)

9) B. Gray

C. Gridley

(continued on page 6)

8:00 PM Open Field **Double Elimination** entry:\$25

7:30 PM C Class Single Elimination entry:\$15

25 Westfield Avenue, Elizabeth, New Jersey 07208 201-352-4019

ACCU-FACT

Earl Strickland finished in-the-money in every major 9-ball event this year.

# MEMAGIC



# THE WINNING COMBINATION OF YOUR ABILITY & McDERMOTT QUALITY!

McMagic is a reflection of Jim McDermott's years of wizardry in the billiard industry.

His magical formula has produced a cue with unexcelled beauty, performance, durability and value.









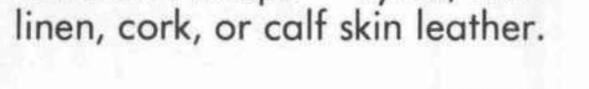




#### **OUR MAGICAL FORMULA CONSISTS OF:**

- \* 26 models to choose from, with a price range to fit any budget.
- \* Wood to wood joint, for a solid hit and feel, like a one-piece cue.
- \* Finest and most durable finish in the billiard industry.
- \* Choice of wraps nylon, Irish linen, cork, or calf skin leather.

- \* Many options are available to meet your personal preferences.
- \* Fibre ferrule hits like ivory, but does not crack or chip.
- \* Choose from 5 different stains at no extra charge.
- \* You specify the weight and shaft diameter on each cue you order.



100% American Made

GET McMAGIC FROM A McDERMOTT DEALER NEAR YOU!





W186 N7137 MARCY ROAD MENOMONEE FALLS, WI 53051-4998 PHONE 414/251-4090



# CUE TIME BILLIARDS

# 9-ball Tournaments Double Elimination

1st and 3rd Sunday of every month \$25 entry fee open handicap

Cue Time adds \$25 with 16 or more players.

#### PRO SHOP

Large selection of custom cues & cases at discount prices!

CUE TIME BILLIARDS 15 Rt. 10, Succasunna, NJ 201-584-1162

(5 minutes off exit 30 on Rt. 80)

## What's Next?

The next issue of Accu-Stats will give feature coverage to the 5th Annual Clyde Childress 9-Ball Open (see article). Promoter Monroe Brock will once again produce this highly successful stop on the protour and as last year will spice the Kentucky classic with \$10,000 in added prize money. Also, as last year, it will be a multi-division event featuring the popular Bank Pool division.

The following week, March 17-23, the Pool & Billiard Magazine and Williard's Shaper-Scuffer & Gauge will co-sponsor the Classic Cup V. It will be staged at the Lincoln Way Lodge in Aurora, Illinois and boasts of both men and women divisions. The P&B Magazine will produce the event as Harold Simonsen directs.

Scheduled for March 31 - April 4 is Atlantic City's Resorts International Hotel-Casino event. See next issue for details.



#### SHOWCASE BILLIARDS

CUSTOM CUE REPAIR SERVICE (Repair any cue)

2 pc. Hustler Cue:

"Over 15 years experience" MADE TO YOUR SPECS
ALL WORK GUARANTEED \$80.00
Clay & Randy Etheridge 1028 W. 104th Ave.

(303) 457-2501

1028 W. 104th Ave. Northglenn, Colo. 80234

#### Scores

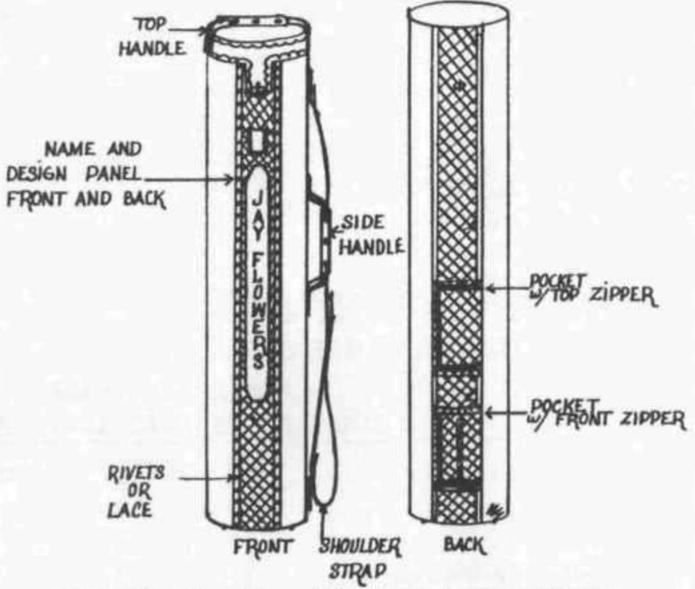
	(0	ontinued fro	om page 4	1)
#		Name	Score	Avg.
27)		Chappel Reyes		.825) .838)
28)		Salazar Brienza	19	.855)
29)		Gulyassy Butera	N	.890) .674)
30)		Swanson Lemke		.889)
31)		Howard Harris	100	.852)
32)		Bell Tugwell		.845)
33)		Stadler Mielke		.803)
34)		Snider Nottingha		.788)
35)		Costanzo Mannino		.769) .736)
36)		Conway Herchik		.758) .755)
37)		Hunter Futterni		.792)
38)		Brienza Zimmerman		.855)
39)		Armstrong Chapman		.738)
40)		Dickson McCoy		.822)
41)		Chapman Brown		.764)
42)		Lhotka Shaw		.881)
43)		Futternic Herchik		.828)
44)		Nottingha Mannino		.758)
45)		Tugwell Mielke		.794)
46)		Lemke Harris	174	.819)
47)		Brienza Butera	15.04 33	<b>.906</b> ) .854)
48)	D.	Reyes Louie continued or	7 (	.963) .914)

# Winchenbaugh Warms Up with Pro-Am Win

RENO, NV (11/30-12/1/85) - Ninety-six players of all calibers swarmed to the Sands Regent Hotel-Casino and posted \$50.00 to compete in the Pro-Am division and share in the \$6,800 purse. The closed-out tournament, produced by Gene Stary, utilized his highly successful USPPA handicap system which incidentally was the key to the successful ten day program. The pro event, although successful, drew only sixty-nine contestants.

Half of the field (48) was in-the-money with the top prize of \$1,200 going to veteran Al "The Plumber" Winchenbaugh of Redwood City, California. He defeated Joe Salazar in the final two-out-of-three sets. Twenty-seven professionals tried their luck in the handicap event and it was not uncommon for a pro to give a two or three game handicap in the race to six! Yet, time and time again, it was proven that the underdog did indeed need those games as countless matches ended 6-5.

Gene Stary's first Pro-Am casino event in June drew forty-eight players. In view of the latest field (continued on page 16) Presenting the J-Ef-Q Case of ease of distinctive design to accommodate your needs and protect your cue stick. Constructed of 100% leather and brass handware outside, and linear rigid turing inside to protect the finish of your stick. Thus a tong shoulder strap that folds nearly when not in use. The normal use and a little The your ease will last a long time and serve you well.



2014 Phyllis Place, Tampa, Florida 33619 813-623-6004

Total Performance Average (TPA)
SANDS REGENT II Rankings

#	NAME	TPA	#	NAME	TPA	#	NAME	TPA
1.	Efren Reyes	.900	24.	Dick Megiveron	.823	47.	Bob Gray	.782
2.	Bill Incardona	.887	25.	Ernest Dominguez	.823	48.	Louie Lemke	.782
3.	Dan Louie	.881	26.	Danny Medina	.821	49.	Darrell Nordquist	.777
4.	Rich Geiler	.858	27.	Warren Costanzo	.820	50.	Al Winchenbaugh	.775
5.	Larry Hubbart	.856	28.	Benny Conway	.819	51.	Bill Mielke	.770
6.	Mike Gulyassy	.856	29.	Roy Futternick	.819	52.	Charles Cosgriff	.764
7.	Jay Swanson	.855	30.	Joe Salazar	.818	53.	Mike Danner	.757
8.	Ron Rosas	.855	31.	Jr. Harris	.817	54.	Bob Herchik	.752
9.	Lance Saunders	.845	32.	Allen Hopkins	.814	55.	Jerry Chappel	.750
10.	Lou Butera	.842	33.	John Herron	.812	56.	Steve Shaw	.746
11.	Louie Roberts	.838	34.	Chris MacDonald	.808	57.	Cecil Tugwell	.744
12.	Mike Lebron	.838	35.	Mike Ives	.804	58.	Nick Mannino	.738
13.	Danny DiLiberto	.837	36.	Dan Kuykendall	.804	59.	Mark Chapman	.734
14.	Paul Brienza	.835	37.	Howard Vickery	.800	60.	Mike Zimmerman	.733
15.	Wade Crane	.835	38.	Dan D'Imperio	.800	61.	John Armstrong	.733
16.	Terry Bell	.833	39.	Jose Parica	.798	62.	Jim Stadler	.730
17.	Pete Lhotka	.831	40.	Ted Ito	.793	63.	Clive Gridley	.720
18.	Bob Hunter	.830	41.	Rudy Pasqual	.793	64.	Ray Martin	.714
19.	Kim Davenport	.830	42.	Ismael Paez	.792	65.	Bob Opsahl	.696
20.	David Howard	.829	43.	Coyt Chapman	. 789	66.	Steve Snider	.671
21.	Cole Dickson	.829	44.	David Nottingham	.788	67.	Peter McCoy	.614
22.	Danny Jones	.827	45.	Keith McCready	.784	68.	William Brown	.551
23.	Earl Strickland	.827	46.	Robert LaBlanc	.783	69.	Scott Zimmerman	.535

Reno

# Performance Rankings

Sands Regent II

#### TOTAL PERFORMANCE

			BALLS		
#	NAME	GAMES	MADE	ERRORS	TPA
1.	Efren Reyes	176	878	98	.900
2.	Bill Incardona	55	251	32	.887
3.	Dan Louie	32	133	18	.881
4.	Rich Geiler	83	376	62	.858
5.	Larry Hubbart	34	131	22	.856
6.	Mike Gulyassy	49	190	32	.856
7.	Jay Swanson	108	436	74	.855
8.	Ron Rosas	85	359	61	.855
9.	Lance Saunders	81	338	62	.845
10.	Lou Butera	36	128	24	.842
	(Reno II	Average	= .81	1)	

#### BREAK PERFORMANCE

(MINIMUM BREAKS = 20)

#	NAME	GAMES	BREAK SHOTS	W/O S	SCR. BPA
1.	Bill Incardona	55	27	19	.704
2.	Robert LaBlanc	46	23	16	.696
3.	Bob Gray	43	23	16	.696
4.	Al Winchenbaugh	73	37	25	.676
5.	David Howard	69	33	22	.667
6.	Danny DiLiberto	112	63	41	.651
7.	Lance Saunders	81	45	29	.644
8.	Jr. Harris	49	22	14	.636
9.	Jim Stadler	56	27	17	.630
10.	Dick Megiveron	58	31	19	.613
	(Reno II	Averag	ge = .5	525)	

#### MISSES

(PER 100 BALLS POCKETED)

#	NAME	BALLS MADE	SHOTS	AVG
1.	Dan Louie	133	5	3.8
2.	Efren Reyes	878	39	4.4
3.	Steve Shaw	85	4	4.7
4.	Lance Saunders	338	18	5.3
5.	Bill Incardona	251	14	5.6
6.	Mike LeBron	408	25	6.1
7.	Larry Hubbart	131	9	6.9
8.	Rich Geiler	376	27	7.2
9.	Danny DiLiberto	503	37	7.4
10.	Dick Megiveron	270	21	7.8
	(Reno II Av	erage =	10.2)	

#### KICK PERFORMANCE

	(MINIMUM KICKS = 15)						
#	NAME	GAMES	KICKS	GOOD	KPA		
1.	Ron Rosas	85	21	20	.952		
2.	Paul Brienza	59	17	16	.941		
3.	David Howard	69	16	15	.938		
4.	Al Winchenbaugh	73	23	21	.913		
5.	Chris MacDonald	68	18	16	.889		
6.	Darrell Nordquis	t 59	18	16	.889		
7.	Mike Zimmerman	30	17	15	.882		
8.	Howard Vickery	90	25	22	.880		
9.	Nick Mannino	34	24	21	.875		
10.	Dick Megiveron (Reno II Av	58	15	13	.867		

#### RUN OUT OPPORTUNITIES

#	NAME	OPPOR- TUNITIES	RUN	PCT.
1.	Efren Reyes	149	113	75.8
2.	Jay Swanson	91	60	65.9
3.	Earl Strickland	41	27	65.9
4.	Terry Bell	53	34	64.2
5.	Mike Gulyassy	39	25	64.1
6.	Danny Medina	79	50	63.3
7.	David Howard	54	34	63.0
8.	Rich Geiler	78	49	62.8
9.	Bill Incardona	45	28	62.2
10.	Pete Lhotka (Reno II Av	63 verage = 5	39	61.9

#### POSITION ERRORS

(PER 100 BALLS POCKETED)

#	NAME	BALLS MADE	POSITION	AVG
1.	Bill Incardona	251	8	3.2
2.	Efren Reyes	878	30	3.4
3.	Lou Butera	128	5	3.9
4.	Larry Hubbart	131	6	4.6
5.	Jay Swanson	436	20	4.6
6.	Earl Strickland	210	10	4.8
7.	Ron Rosas	359	18	5.0
8.	Rich Geiler	376	19	5.1
9.	Bob Hunter	337	18	5.3
.0.	Terry Bell (Reno II A	260 verage	14 = 8.0)	5.4

# Sands Regent II Averages

Ball made on the break: 57%
Nine ball made on the break: 2.6%
Scratch on the break: 10.2%
Scratch while going for position: 1.4%

Run out from the break: 18%
Run out after making a ball on the break: 34.%
Run out with ball in hand: 62%

IF YOU TAKE YOUR POOL SERIOUSLY ...

IT'S TIME TO THINK ABOUT A HUEBLER.

CUSTOM CUES

CUSTOM CASES



HUEBLER INDUSTRIES, INC. 600 JEFFERSON STREEF, P.O. BOX 514 LINN, MISSOURI 65051 PH. 314-897-3692

## FLOW CH

Below is the double elimination flow chart for the Sands Regent II. The bold center line separates the winner's bracket from the loser's bracket. The names bordering the center line are the results of the first round of play. For example, Diliberto defeated Zimmerman. This technique reduces the standard chart's height in half while still displaying the results of the



**Wade Crane** 3rd

REYES

CRANE

REYES

REYES

MEDINA

MEDINA




CONWAY

### CHART

first round.

Last issue, a <u>new feature</u> was added to our men's flow chart design. The small numbers throughout the chart represent the loser's score for that session. For instance, Geiler defeated D'Imperio 9-8, then defeated Ito 9-4 and so on.



# ITS HERES



The 1985
9-Ball
Yearbook

(see next page)

# ACCU-STATS 204 Eagle Rock Avenue Roseland, New Jersey 07068 (201)838-7089

Vol. 1, No. 10 - Sands Regent Open II

Publisher-Editor Field Coordinator Circulation Manager Scorekeepers/Referees

Peter Fleming
Fran McKee
Don Armstrong
Wes Bailey
Larry Chavez
John Galloway
Tom Jackson
Mary Kenniston
Scott MacLeod
Diane Piercy
David Salyer
Sam Sesso
Joe Spinali
Pat Welch
John Woodrow

Patrick Fleming

Sands Regent Tournament Staff:

Host Site

The Sands Regent Hotel

Co-Promoters

Gene Stary Mickey Peel

Tournament Director

Doug Klisch

Asst. Tournament Director Referee Coordinator Geri Klisch

Flow Chart Manager

Jay Helfert Hank Pericle

Public Relations

Barbara Woodward

Copyright • 1985, by Accu-Stats. All rights reserved. Except as permitted under the United States Copyright Act of 1976, no part of this publication may be reproduced in any form or by any means, without the written permission of the publisher.

NEXT ISSUE: The 5th Annual Clyde Childress Open

# 1985 Yearbook

For the first time in pocket billiard history, a bona fide yearbook showing the statistical results of its professional players is now available! Listed are the records of the 361 players who have participated in the twelve major 9-ball tournaments of 1985. The 9-ball yearbook, called "The Wire" is housed in a three ring D-binder and is packed with over 400 pages of information.

- TOURNAMENT RESULTS Displays results of every major 9-ball tournament listing names, money winnings, won/lost record, and columns showing how each player placed in each tournament. It's similar to page 19 of this issue. (approx. 15 pages)
- LINE HISTORY REPORTS At least one page for each player, listed alphabetically, shows the results of each session played. Each line includes date, opponent, event, score, break avg., kick avg., TPA, and opponent's TPA. (approx. 375 pages)
- PERFORMANCE AVERAGES Displays fifteen statistical categories ranking the top 100 players in each category. (approx. 30 pages)
- 4. SESSIONS WON/LOST This section sorts players according to their won/lost record and "sessions decided by one game." (approx. 10 pages)
- WOMEN'S STATS Displays major tournament results in money winning order, alphabetical order, and won/lost record order. (approx. 7 pages)
- 1984 RESULTS Displayed the same as section 1, with complete results of the 388 tournament players of 1984. (approx. 15 pages)
- 7. SCORESHEETS Accu-Stats scoresheets and instructions. (approx. 7 pages)

This one-of-a-kind volume is just \$99.00 and is only available through Accu-Stats. To order, send check, money order, Master Card, or Visa to: Accu-Stats, 204 Eagle Rock Avenue, Roseland, NJ 07068.

# Subscription Form

YES!!

Enter my name as an Accu-Stats subscriber SUBSCRIPTION RATE: One Year For Only \$15.00

Card #	Check - m/o		
Signature		Master Card	С
Address			
City	StateZip	Visa	

Please send me free scoresheet instructions

. loude della lile live dedicaliest lilati detions

Accu-Stats 204 Eagle Rock Avenue • Roseland, New Jersey 07068

201-838-7089

# DiLiberto Outlasts Geiler in Ten-Ahead Twelve Hour Marathon

Immediately following the finals of the Sands Regent II tournament, the stage was set for a high stakes match between Rich Geiler and Danny DiLiberto. To win the cash, a player would have to be ahead ten games of 9-ball.

Accu-Stats was there to record the blow by blow action! The match began at 9:27 Saturday night and ended at 8:57 the following morning. Diliberto had won 10 more games than Geiler.

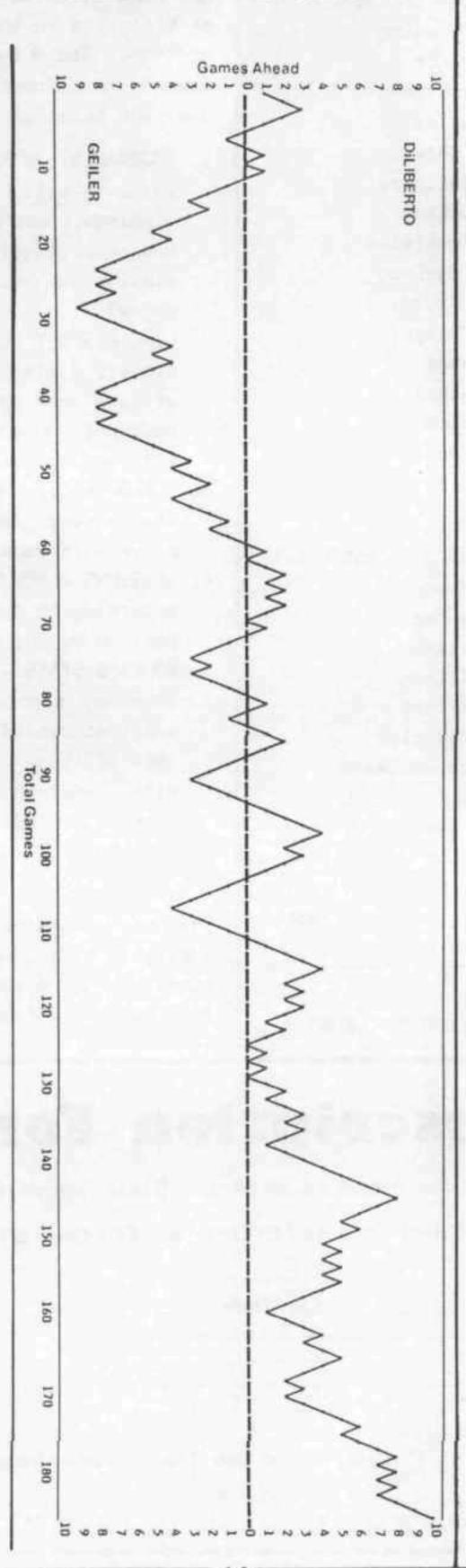
The following is a breakdown of various stats for both players: DD = DiLiberto, RG = Geiler

DD		RG	
810	Balls Pocketed	746	
63	Misses	76	
11	Scratches on Break	7	
15	Bad Safeties	19	
45	Bad Position	42	
16	Bad Kicks	11	
844	Total Performance Avg	.828	

Below we display how each player played broken down into ten segments, each approximately nineteen games in duration.

GAME #	DD - RG WON	DD TPA	RG TPA
1- 19	7 - 12	.810	.877
20- 38	9 - 10	.867	.875
39- 56	11 - 7	.867	.784
57- 75	9 - 10	.850	.809
76- 94	11 - 8	.837	.847
95-113	10 - 9	.878	.871
114-132	10 - 9	.833	.830
133-150	11 - 7	.821	.738
151-169	8 - 11	.811	.851
170-188	13 - 6	.862	.744
TOTALS	99 - 89	.844	.828

The graph to the right charts the progress of play showing the number of games each player was ahead at any point in the 188 game marathon.



## Scores

(continued from page 6)											
#		Name Sc	ore Avg.								
49)		MacDonald Armstrong	9 (.782) 6 (.765)								
50)		Megiveron Opsahl	9 (.839) 4 (.689)								
51)		LaBlanc Cosgriff	9 (.838) 6 (.806)								
52)	R.	Pasqual Hubbart	9 (.843) 8 (.880)								
53)		McCready Hopkins	9 (.840) 7 (.803)								
54)	С.	Dickson Martin	9 (.880) 5 (.770)								
55)	Wi	nchenbaugh Chapman	9 (.757) 5 (.769)								
56)	J.	Parica Danner	9 (.804) 7 (.710)								
57)	Р.	Lhotka Gridley	9 (.855) 3 (.679)								
58)	D.	D'Imperio Zimmerman	9 (.761) 1 (.404)								
59)	R.	Geiler Ito	9 (.836) 4 (.729)								
60)	E.	Dominguez	9 (.890)								
61)	D.	Gray Medina Roberts	5 (.731) 9 (.917) 3 (.750)								
62)	R.	Rosas Jones	9 (.900)								
63)	I.	Paez DiLiberto	9 (.771) 8 (.779)								
64)	W.	Crane	9 (.918) 6 (.901)								
65)	D.	Incardona Kuykendall Davenport	9 (.829) 6 (.774)								
66)	м.	Ives Saunders	9 (.823) 5 (.785)								
67)	н.	Vickery Herron	9 (.798) 7 (.776)								
68)	Ε.	Strickland Nordquist	9 (.824) 4 (.742)								
69)	м.	LeBron Chappel	9 (.861) 3 (.649)								
70)	м.	Gulyassy Salazar	9 (.914) 4 (.764)								

## .900 Club

Of the 297 players who have been "Accu-Stated" in 1985, fifty-seven have shot at least one .900 TPA. The year-ending list of players with a minimum of five .900's follows:

Efren Reyes	 20
Earl Strickland	 19
Buddy Hall	 16
Mike Sigel	 16
Wade Crane	 11
Kim Davenport	 7
Allen Hopkins	 6
Mike Gulyassy	 5
Bob Hunter	 5
Grady Mathews	 5
Jay Swanson	
Bob Williams	 5

# Malfi Billiard Ques made in the

Two-piece billiard cues with the features and quality found only in other cues costing much, much more.

Write or call for brochures and information

The Henry W.T. Mali & Co. Inc. 257 Park Ave. South New York, N.Y., 10010, U.S.A.

Phone: (212) 475-4960 Toll Free: (800) 223-6468 TWX: (710) 581-5522

# New Host Site for Clyde Childress Open

On March 10, The Sheraton Inn of Lexington, Kentucky will be the host site for The 5th Annual Clyde Childress 9-Ball Open. Once again, this popular event of the pro tour is being produced by Monroe and Dinah Brock of Richmond. They are also sweetening the pot by adding \$10,000 to the 9-ball division and \$1,000 to the bank division.

The Clyde Childress will be this year's first scheduled stop on the pro tour following a three month tournament drought. It should draw full fields in both the 9-ball (sixty-four) and banks (thirty-two) divisions. The entry fees are \$400 and \$200 respectively.

During the six day event (Mon-Sat), the Sheraton Inn will be furnished with seven brand new Brunswick pool tables and ample seating.

The tournament will also be the first event for the implementation of the sanctioning criteria of the yearling player's organization, the Professional Billiards Association. All contestants living over

200 miles from Lexington will be required to be a member of the PBA and will be allowed to join at the tournament site for \$25. PBA criteria such as prize money breakdown, flow chart design and scheduling, conduct and ethics, etc. will also be adhered to.

Pat Fleming has been enlisted as tournament director and Accu-Stats has been contracted to provide statistical coverage. Tournament results will be featured in the next edition of Accu-Stats.

For those professionals who are interested in two-in-a-row, The Classic Sup V will follow the Childress event just two days after its conclusion.

Special room rates have been arranged with the Sheraton Inn. A single rate is \$30 while a double is \$35, very reasonable. For reservations, call 606-269-4341.

The player's meeting is scheduled for Monday, March 10 at 10AM. Matches will begin promptly at noon.

For more information call Monroe or Dinah Brock at 606-623-0421 or Pat Fleming at 201-838-7089.



MLS MEMBER METRO MLS

GARLAND BENNETT
President



#### BENNETT REALTY, INC.

2876 Virginia Beach Boulevard Virginia Beach, Virginia 23452 Bus. (804) 486-4300 Res. (804) 463-9851



PAUL MOTTEY

#### MOTTEY CUSTOM CUES

2852 Broadway Avenue Pittsburgh, Pa. 15216 (412) 531-3500

# ROCKAWAY BILLIARDS

# Handicap 9-Ball Tournaments

Every Thursday!

!CHECK OUR PRICES!
Custom Cues
&
Accessories

Starts 7:30 PM \$15 Entry Fee Cash Paid 4 Places Trophy for 1st SPECIAL 1/2 PRICE RATES

Mon.-Fri., 2PM-7PM

Senior Citizens

College Students (ID Req.)

(17) 9 ft. Gold Crown Pool Tables (1) 10 ft. Gold Crown Billiard Table

353 Rt. 46, Rockaway, NJ 07866 201-625-9847

# \$10,000

(continued from page 3)

were actually overseers and Accu-Stats scorekeepers. The tables were provided by Reno's Keystone Cue & Cushion and covered with Simonis cloth.

All future Pro events promoted by Gene Stary will be preceded by a USPPA Pro-Am event which incidentally draws more players than the Pro event.

One interesting development arose from one of the tournament matches. After Geiler defeated DiLiberto 9-2 in a tournament match, they made arrangements to play for a \$izable \$um immediately following the finals. See page 14 for the exclusive.

#### FINALS

The finals were races to eight, two-out-of-three sets which clearly made Efren Reyes the favorite over Jay Swanson. During the first set, Reyes played nearly perfect (.951) as he outclassed the heretofore undefeated Swanson (.710) by the score of 8-2.

The second set was very different. Although Reyes jumped to a 5-2 lead, Swanson came back and tied it at 5-5. After a Swanson break, Reyes ran out, made four balls on the break and ran out again taking the lead 7-5. Swanson did get to bat the next rack but missed a makeable shot and watched Reyes pocket the last eight balls. Final: Reyes 8, Swanson 5.

### Pro-Am

(continued from page 7)

size, he plans to open the next Pro-Am field to 128. He invites the professionals to participate but don't expect to waltz into the money. Ray Martin, Howard Vickery, Pete Lhotka, Ron Rosas, and Jerry Chappel didn't. However, it did prove to be a worthwhile warm up for the pro event.

The top sixteen finishers follow:

	NAME	PRIZE	NAME	PRIZE
lst	Al Winchenbaugh	\$1,200	9th-12th	
2nd	Joe Salazar	800	Paul Brienza	200
3rd	Gerry Kelly *	640	Warren Costanzo	200
4th	Randy Bast *	500	David Nottingham	200
5th-	6th		Rich Geiler	200
	Max Harbaugh *	360	13th-16th	
	Kim Davenport	360	Chris MacDonald	120
7th-	8th		John Barnes *	120
	Eddie Yacoub *	270	Louie Roberts	120
	Nick Cano *	270	Jay Calderwood *	120

\* = amateur

#### ACCU-FACT

Sands Regent II

There were 19 sessions decided by one game, 1 shutout, and 26 .900 TPA's.

## Notable Matches

(continued from page 3)

chances and comboed the nine. Final: Chappel 9, Reyes 8. Note: Reyes went on to win his next twelve sessions for the title.

This was by far the best played match of the tournament by both players. After nine games, Dan Louie (.914) was ahead of Efren Reyes (.963) 6-3 with six runs of nine (in six attempts). After trading the next two racks, Louie hooked himself and was forced to kick. Reyes ran the seven remaining balls, then broke and ran out the next three racks to take the lead 8-7. During the final rack Louie scratched on a safety and Reyes ran nine to win 9-7.

After trailing Larry Hubbart (.880) 5-8, Rudy Pasqual (.843) played perfect pool for the last four racks. First, Pasqual played a combo on the nine. Next, after a Hubbart safety, Pasqual ran the remaining six balls, then broke and ran out the final two racks. Final: Pasqual 9, Hubbart 8.

After David Nottingham (.794) missed a kiss shot while ahead 3-1, the next time he struck the cue ball, he was trailing Bill Incardona (.914) 3-5. Before he was able to strike an object ball he was behind 3-7 and eventually lost 3-9.

After a slow start and behind Louie Lemke (.688) 2-4, Lance Saunders (.884) played a perfect 1.000 for the remaining seven racks and won 9-4.

Bob Hunter (.831) gets a double reprieve! After breaking while ahead 8-6, Cole Dickson (.787) ran out, then broke and ran out. With the score knotted at 8-8, Dickson played a safety and Hunter missed a kick giving Dickson ball in hand with five balls on the table. Dickson pocketed one, hooked himself, kicked, and left Hunter hooked again. Hunter missed the kick and gave Dickson ball in hand again, now with only four balls left on the table. Dickson ran three and left himself tough on the nine and failed to pocket the thin cut shot. Hunter won 9-8.

In this unusual session, Lance Saunders (.793) and Kim Davenport (.818) made the nine out of order nine times! Final: Saunders 9, Davenport 7.

Lance Saunders (.920) beat Earl Strickland (.813) 9-4 the "old fashioned way", he earned it!

During his come-back from a 1-4 deficit against Warren Costanzo (.833), Efren Reyes (.918) recorded tournament high runs by breaking and running out four racks and pocketing forty-five consecutive balls.

Ron Rosas (.831) fought tooth and nail to win this cliff hanger. After Bob Hunter's (.805) break and

#### **MEUCCI CUE REPAIR CENTER**

(Factory Trained)

## Introductory Offer 25% Off

(Regular Repair Retail Prices)

#### QUALITY

#### SPEED

Demand Metal Lathe Quality Work 1.000th Inch Tolerances Most repairs done in 1 week

#### SHAFTS

#### **ALL BRANDS**

Made to order your specs

Accepted

## **MEUCCI CUE CARE**

1831 Monument Blvd., Concord, CA 94520 • (415) 825-6307

trailing 6-8, Rosas ran out, then broke and ran out to knot the score at 8-8. During the final rack, Rosas survived being on two fouls and kicking to win 9-8.

In this 9-4 victory over Howard Vickery (.878), Efren Reyes (.973) shot the high TPA for a single session. He ran out each of the nine opportunities he had and only missed one combination-bank and one kick.

In the only shutout of the tournament, Efren Reyes (.918) drubbed Danny Medina (.538) 9-0.

#### FOR SALE

Gold Crown Billiard Table: 9' National Pocket Table: (201)838-2754

\$1,000 \$700



Lou Butera

#### 8 x 10 Pool Photographs by BILLIE BILLING

Large Selection Available \$5.95 each or 6/\$30

Plus \$1.50 postage & handling Send check or money order to:

BILLIE BILLING 311 6th Avenue Brooklyn, NY 11215

Reno	Scor	es &	# Name Score Avg.	
*	Name Sc	(continued fore Avg.	rom page 14)  # Name Score Avg.	115) D. DiLiberto 9 (.851) L. Saunders 5 (.721)
CINCEL DEC	Swanson Howard	9 (.896) 4 (.796)	93) E. Reyes 9 (.828) T. Ito 6 (.828)	116) E. Reyes 9 (.932) T. Bell 4 (.800)
72) T.	Bell	9 (.852)	94) C. MacDonald 9 (.817)	117) R. Rosas 9 (.831)
J.	Stadler	5 (.688)	D. Megiveron 7 (.871)	B. Hunter 8 (.805)
(C) (S) (S) (I) (I) (S) (S)	Costanzo	9 (.875)	95) D. Howard 9 (.883)	118) I. Paez 9 (.776)
	Snider	2 (.600)	J. Stadler 4 (.611)	M. Ives 5 (.765)
m 20000 5500	Conway	9 ( <b>.911</b> )	96) B. Hunter 9 (.883)	119) D. Medina 9 (.769)
	Hunter	6 ( <b>.</b> 796)	K. McCready 2 (.719)	R. Geiler 6 (.853)
	DiLiberto	9 (.845)	97) Winchenbaugh 9 (.697)	120) W. Crane 9 (.878)
	Futternick	7 (.838)	D. Nordquist 7 (.759)	D. Kuykendall 5 (.766)
	Incardona	9 ( <b>.914</b> )	98) J. Salazar 9 (.779)	121) H. Vickery 9 (.663)
	Nottingham	3 ( <b>.</b> 794)	P. Lhotka 5 (.667)	M. LeBron 8 (.716)
	Davenport	9 (.867)	99) R. Geiler 9 (.915)	122) J. Swanson 9 (.855)
	Tugwell	3 (.657)	E. Dominguez 2 (.655)	B. Conway 5 (.803)
The second second second	Saunders Lemke	9 (.884) 4 (.688)	100) D. Medina 9 (.884) R. Rosas 2 (.645)	123) R. Geiler 9 (.891) D. DiLiberto 2 (.744)
11/2/2017/1	Itos	9 (.784)	101) W. Crane 9 (.829)	124) E. Reyes 9 (.920)
	Brienza	7 (.809)	I. Paez 6 (.831)	D. Kuykendall 2 (.800)
	Reyes	9 (.852)	102) D. Kuykendall 9 (.812)	125) M. LeBron 9 (.843)
	Gray	7 (.729)	M. Ives 8 (.810)	R. Rosas 8 (.817)
The state of the s	MacDonald	9 (.847)	103) H. Vickery 9 (.852)	126) B. Conway 9 (.770)
	Roberts	4 (.773)	E. Strickland 7 (.802)	I. Paez 3 (.612)
	Megiveron	9 ( <b>.905</b> )	104) M. LeBron 9 (.949)	127) E. Reyes 9 (.875)
	Jones	6 ( <b>.</b> 861)	M. Gulyassy 3 (.730)	R. Geiler 7 (.869)
	Howard	9 (.840)	105) J. Swanson 9 (.917)	128) M. LeBron 9 (.886)
	LaBlanc	7 (.761)	T. Bell 4 (.780)	B. Conway 5 (.760)
A 100 CO	Stadler	9 (.783)	106) B. Conway 9 (.896)	129) W. Crane 9 (.804)
	Pasqual	8 (.784)	W. Costanzo 7 (.804)	D. Medina 8 (.789)
. Control Miles	McCready Snider	9 (.819) 4 (.560)	107) D. DiLiberto 9 (.889) M. Gulyassy 5 (.833)	130) J. Swanson 9 (.818) H. Vickery 5 (.736)
	Hunter	9 (.831)	108) L. Saunders 9 (.920)	131) E. Reyes 9 (.973)
	Dickson	8 (.787)	E. Strickland 4 (.813)	H. Vickery 4 (.878)
	nchenbaugh	9 ( <b>.943</b> )	109) E. Reyes 9 (.918)	132) D. Medina 9 (.818)
	Herron	6 ( <b>.</b> 881)	W. Costanzo 4 (.833)	M. LeBron 2 (.633)
	Nordquist	9 (.866)	110) T. Bell 9 (.867)	133) E. Reyes 9 (.918)
	Parica	6 (.800)	C. MacDonald 4 (.790)	D. Medina 0 (.538)
	Lhotka	9 (.855)	111) R. Rosas 9 (.922)	134) J. Swanson 9 (.868)
	Chappel	4 (.703)	D. Howard 3 (.816)	W. Crane 7 (.818)
The second second	Salazar	9 (.864)	112) B. Hunter 9 (.873)	135) E. Reyes 9 (.893)
	D'Imperio	5 (.820)	E. Dominguez 4 (.667)	W. Crane 5 (.771)
PERMITTER STATES	DiLiberto	9 (.855)	113) M. Ives 9 (.756)	136) E. Reyes 8 (.951)
	Incardona	4 (.813)	Winchenbaugh 7 (.772)	J. Swanson 2 (.710)
	Saunders	9 (.793)	114) I. Paez 9 (.859)	137) E. Reyes 8 (.861)
	Davenport	7 (.818)	J. Salazar 7 (.817)	J. Swanson 5 (.778)

# 1985 Major Tournament Results (MINIMUM = \$1,766.00 WINNINGS)

		In	YTD\$	Sessions		OHIO		RENO		MOLINE		B.C.		ORFOLE		RENO I
Name	Events	Money	Winnings	Won Lost	HOUSTON	I	RHMD K	<u> </u>	A.C.		RCKYM		VIR BCH	1 (	CHAR NO	
Crane, Wade	12	9	54900.00	64 - 23	2	5-6	7-8	49-64	1	1	17-24	3-4	17-24	4	17-24	3
Strickland, Earl	12	12	37505.00	64 - 20	3	1	1	17-24	3-4	13-16	2	17-24	3	5-6	1	17-24
McCready, Keith	8	7	37016.00	29 - 14	97-108		2	3	17-32			1	7-8	7-8		25-32
Hall, Buddy	11	10	32680.00	56 - 21	7-8	2	9-12	4	2	5-6	9-12	33-48	1	17-24	9-12	
Reyes, Efren	10	8	31016.00	55 - 15	1			7-8	17-32	7-8	1	49-64	33-45	3	7-8	1
Sigel, Mike	10	9	16656.00	46 - 21	25-32	9-12	17-24	1	9-16		3	13-16	4	5-6	13-16	
LeBron, Mike	5	4	16080.00	22 - 10					33-64			2	33-45	2		5-6
Reid, Jimmy	6	5	12400.00	22 - 11	5-6		5-6				17-24	25-32	5-6	1		
Swanson, Jay	8	7	11441.00	29 - 18	65-96	9-12	5-6	5-6	17-32	17-24		17-24				2
Rempe, Jim	7	5	10051.00	23 - 15	9-12		17-24	2	17-32	25-32		5-6		17-24		
Howard, David	12	9	9350.00	35 - 24	25-32	9-12	3	5-6	65-114	13-16	17-24	9-12	17-24	25-32	9-12	17-2
Davenport, Kim	12	8	7675.00	31 - 24	7-8	13-16	49-57	13-16	65-114	33-48	5-6	3-4	17-24	9-12	17-24	25-3
Gulyassy, Mike	10	7	6915.00	25 - 20	4	5-6	25-32		33-64	5-6		49-64	33-45	17-24	4	17-2
Williams, Bob	8	5	6712.00	24 - 18	5-6	3	49-57		5-8		7-8		25-32	33-48	13-16	
Hubbart, Larry	6	5	6400.00	18 - 12	17-24		7-8		. /	2		25-32	9-12			49-6
DiLiberto, Danny	9	8	6086.00	32 - 20	9-12	17-24	13-16		9-16	17-24		7-8		17-24	25-32	9-1
Mathews, Grady	10	7	6030.00	32 - 20	25-32	25-32	17-24	17-24	33-64	33-48	4	25-32	2	9-12		
Hunter, Bob	11	7	5916.00	29 - 24	13-16	25-32	33-48	49-64	17-32	13-16		17-24	9-12	33-48	3	13-1
Hopkins, Allen	7	5	5066.00	24 - 14			4		17-32		5-6	65-67	9-12	13-16		49-6
Frady, Joe	1	1	5000.00	10 - 3					3-4							
Medina, Danny	7	4	4690.00	15 - 14	17-24		33-48	49-64	65-114			17-24		13-16		4
Mizerak, Steve	6	5	4437.00	22 - 12			17-24		5-8			9-12	7-8	17-24	9-12	
Vickery, Howard	11	7	4245.00	25 - 23	65-96	33-48	9-12	17-24	33-64	17-24	17-24		13-16	13-16	17-24	5-6
Massey, Mike	8	5	3930.00	23 - 16	25-32	7-8	25-32	9-12	33-64	33-48		7-8	33-45			
Parica, Jose	4	3	3715.00	15 - 8									9-12	9-12	2	33-4
Bollman, Dave	11	9	3580.00	25 - 22	33-48	17-24	9-12	17-24	33-64	33-48	7-8	17-24	17-24	13-16	9-12	
Sweet, Toby	3	3	3002.00	15 - 8		9-12	13-16		5-8							
Carter, Jeff	4	3	2730.00	13 - 9				7-8	33-64	33-48		9-12				
Dobesenski, Ron	2	1	2700.00	6 - 4						3		33-48		1.		
Luat, Rudolfo	4	3	2476.00	18 - 7				33-48	9-16	7-8			13-16			
Harris, Jr.	6	3	2465.00	15 - 12	33-48			9-12					5-6	9-12	33-37	49-6
Geiler, Rich	6	2	2266.00	12 - 12		25-32		49-64	17-32	33-48		33-48				7-8
Incardona, Bill	5	2	2100.00	9 - 8			49-57	65-66	65-114			5-6				25-3
Vanover, Bob	1	1		9 - 3					5-8							
McCoy, Don	1	1		7 - 2						4						
Mataya, Jim	6	3	100 Sept. 100 Se	16 - 12	65-96	25-32		13-16	17-32	9-12		33-48		174		
Brienza, Paul	10	3		19 - 20	49-64				65-114				25-32	33-48	5-6	33-4
Dobrowolski, S.	3	2		13 - 6	100 1000		9-12		9-16	18		33-48				
Dominguez,Ernest	0 /	4		13 - 8	5				17-32			13-16				17-2

ACCU-STATS 204 EAGLE ROCK AVENUE ROSELAND, NJ 07068

**Address Correction Requested** 

Bulk Rate U.S. Postage PAID Roseland, NJ Permit #42

# YEAR TO DATE Sessions Won-Lost

(MINIMUM SESSIONS = 15)

#	NAME	WON	LOST	PCT	. #	NAME	WON	L	OST	PCT
1.	Reyes, Efren	55	- 15	.786	24.	Williams, Bob	24	-	18	.571
2.	Strickland, Earl	64	- 20	.762	25.	Mataya, Jim	16	_	12	.571
3.	Crane, Wade	64	- 23	.736	70.315	Davenport, Kim	31	-	24	.564
4.	Hall, Buddy	56	- 21	.727	20/06/11	Gulyassy, Mike	25	-	20	.556
5.	Luat, Rudolfo	18	- 7	.720		Harris, Jr.	15	-	12	.556
6.	LeBron, Mike	22	- 10	.688	29.	Bell, Terry	10	-	8	.556
7.	Sigel, Mike	46	- 21	.687	30.	Hunter, Bob	29	-	24	.547
8.	Dobrowolski, S.	13	- 6	.684	31.	Bollman, Dave	25	-	22	.532
9.	McCready, Keith	29	- 14	.674	32.	Incardona, Bill	9	-	8	.529
10.	Reid, Jimmy	22	- 11	.667	33.	Nordquist, Darrell	9	-	8	.529
11.	Parica, Jose	15	- 8	.652	34.	Vickery, Howard	25	-	23	.521
12.	Sweet, Toby	15	- 8	.652	35.	Medina, Danny	15	-	14	.517
13.	Mizerak, Steve	22	- 12	.647	36.	Geiler, Rich	12	-	12	.500
14.	Hopkins, Allen	24	- 14	.632	37.	Brown, Tom	8	-	8	.500
15.	Dominguez, Ernesto	13	- 8	.619	38.	Brienza, Paul	19		20	.487
16.	Swanson, Jay	29	- 18	.617	39.	Jones, Danny	7	-	8	. 467
17.	DiLiberto, Danny	32	- 20	.615	40.	Nelson, Larry	7	-	8	.467
18.	Mathews, Grady	32	- 20	.615	41.	Martin, Ray	11	-	14	.440
19.	Rempe, Jim	23	- 15	.605	42.	Fleming, Pat	7	-	10	.412
20.	Hubbart, Larry	18	- 12	.600	43.	Pasqual, Rudy	6	-	9	.400
21.	Howard, David	35	- 24	.593	44.	Brinson, Charlie	6	-	10	.375
22.	Carter, Jeff	13	- 9	.591	45.	Opsahl, Bob	6	-	16	.273
23.	Massey, Mike	23	- 16	.590						

# Sessions Decided by One Game

(MINIMUM SESSIONS = 5)

#	NAME	WON LOST			PCT	#	NAME	WON	1 1	LOST	PCT
1.	Reid, Jimmy	5		1	.833	15.	Harris, Jr.	3	_	3	.500
	McCready, Keith	8	-	2	.800	16.	Mataya, Jim	3	-	3	.500
	Luat, Rudolfo	4	_	1	.800	17.	Vickery, Howard	6	_	7	. 462
	Massey, Mike	4	-	1	.800	18.	Rempe, Jim	4	-	5	. 444
	Crane, Wade	10	-	3	.769	19.	Gulyassy, Mike	3	_	4	.429
6.	Strickland, Earl	6	_	3	.667	20.	Mathews, Grady	3	-	4	.429
	Hopkins, Allen	4	-	2	.667	21.	Mizerak, Steve	2	-	3	.400
THE COURT OF THE PARTY.	LeBron, Mike	5	-	3	.625	22.	Hubbart, Larry	3	-	5	.375
160	Bollman, Dave	6	-	4	.600	23.	Reyes, Efren	4	-	8	.333
	Hall, Buddy	7	-	5	.583	24.	Davenport, Kim	4	-	8	. 333
	DiLiberto, Danny	4	_	3	.571	25.	Opsahl, Bob	2	-	5	.286
	Hunter, Bob	4	-	3	.571	26.	Brienza, Paul	2	_	7	.222
	Howard, David	4	-	3	.571	27.	Medina, Danny	1	-	5	.167
	Sigel, Mike	6	-	5	.545						