

Photo by BILLIE BILLING

COLUMBIA - Mike Sigel backed up wins in Reno and Atlantic City with another title, The lst Annual Rak'm Up Classic. In the race to eleven, double elimination event, he overpowered Opsahl (5), Smith (0), Rempe (7), Reyes (5), Mizerak (6) and Strickland twice (4) and 15-13 in the finals. His undefeated achievement earned him \$5,355. Jean Balukas won the women's title, her ninth tournament victory in a row.

RAK'M UP CLASSIC COLUMBIA, SOUTH CAROLINA February 2~7, 1987

FINAL STANDINGS

Men:

#	NAME	AVG.	PRIZE	. # 1	NAME	AVG.
lst	Mike Sigel	(.896)	\$5,355.00		Ralph Guest	(.786)
2nd	Earl Strickland	(.867)	3,481.00		Bill Kelleher	(.784)
3rd	Danny DiLiberto	(.843)	2,678.00		Gene Cooper	(.738)
4th	Buddy Hall	(.894)	1,874.00		James McCrary	(.731)
5th-	-6th				-48th	
	Efren Reyes	(.878)	1,339.00		Allen Hopkins	(.884)
	Steve Mizerak	(.868)	1,339.00		Lou Butera	(.839)
7th-	-8th				Mark Maryo	(.810)
	David Howard	(.847)	1,017.00		Dave Bollman	(.808)
	John Archer	(.843)	1,017.00		Larry Hubbart	(.806)
9th-	-12th				Jim Mataya	(.793)
	Wade Crane	(.850)	776.00		Jean Balukas	(.789)
	Jose Parica	(.837)	776.00		Richie Ambrose	(.779)
	Bill Incardona	(.834)	776.00		Ron Casanzio	(.773)
	Chris MacDonald	(.788)	776.00		Lenny Loder	(.766)
13t1	h-16th				David Carver	(.749)
	Ray Martin	(.868)	589.00		Kyle Willingham	(.734)
	Kim Davenport	(.859)	589.00		Bob Opsahl	(.705)
	Gary Spaeth	(.856)	589.00		Mark Showalter	(.689)
	Sammy Guzman	(.817)	589.00		Tom Kirton	(.621)
17+1	h-24th	1.01/7	202.00		Tom Smith	(.273)
1/01	Jim Rempe	(.875)	402.00	10 10 10 10 10 10 10 10 10 10 10 10 10 1	-61st	1.2/3/
	Mike LeBron	(.851)	402.00		Eric Williams	(.779)
	Danny Medina	(.846)	402.00			
	Bob Hunter	(.826)	402.00		Jay Swanson	(.764)
	Dick Lane	(.818)	402.00		Bill Dunsmore	(.757)
	· 이 가슴 방향 (17) (17) (2) (2) (2) (2) (2) (2) (2) (2) (2) (2	(.810)	402.00		Randy Jones	(.750)
	Jimmy Reid Bob Williams		402.00		Bubba Eubanks	(.713)
	and the second secon	(.803) (.759)	402.00		Bill Staton	(.712)
25+1	JM Flowers	1.7397	402.00		Rick Dumser	(.705)
2501	h-32nd	1 0051			Howard Vickery	(.702)
	Mike Gulyassy	(.805)			Guido Orlandi	(.701)
	Tom Kennedy	(.791)			Terry Bell	(.663)
	Grady Mathews	(.788)			CM Lee	(.647)
	Larry Schwartz	(.787)			Sammy Odom	(.607)
				1	Ray Badami	(.542)
1/0						
	men:					
N	IAME PRIZ	Ξ _Ι	NAME	PRIZE	NAME	PRIZ
	Jean Balukas \$1,65			700	9th-11th	
	Bonnie Hoffman 1,25		Robin Bell	300	Peg Ledman	
	aura Smith 80		Kris Villalpand	lo 300	Mary Olesens	
4th M	Mary Kenniston 50	00 7th-8		Sections:	Kelly Simpso	n
			Loree Jon Jones	5		
			Anne Mayes			

Sigel...In a Class by Himself

Mike Sigel continues to dominate the pro 9-ball tour. Posting an undefeated record of 7-0 and recording an overall Accu-Stats average of .896, he captured **The 1st Annual Rak'm Up Classic** title. It's his third major tournament victory in a row and rewarded him with \$5,355 in prize money. Allen Hopkins played outstanding, yet when you're hit with a .925 and a .939, there isn't much that you can do. Buddy Hall was also in top form. He recorded three of the top ten plays of the tournament (see page 6). Runner-up Earl Strickland showed shades of greatness as he sped past Showalter, Parica, Howard, and DiLiberto before suffering his first lost to Sigel. He recovered quickly shooting his best match of the week defeating DiLiberto 11-2 with a .936.

It was truly a labor of love for architect, player, and now promoter Bob Opsahl. He staged the major event at the luxurious Sheraton Inn of which incidentally Opsahl was the architect. He generously added \$10,000 to the purse, awarded \$100 a day for the daily high Accu-Stats score, and \$200 each to the three skillful contestants who each won a specialty contest. This and the subsequent purse of \$26,775 drew 61 players. (continued on page 17)

Notable Matches

Although otherwise uneventful, the match between Gary Spaeth (.802) and Eric Williams (.787) marked the first of many sessions to be Accu-Statted via video camera. Spaeth won 11-5.

Kyle Willingham (.770) never held the lead in the session until he pocketed the last four balls defeating favorite Jimmy Reid (.688) 11-10.

Bill Incardona (.926) was awarded a \$100 bonus for shooting Monday's high TPA during his 11-3 victory over Ralph Guest (.725).

Despite falling behind 7-9, JM Flowers (.835) held Wade Crane (.845) scoreless for the next four racks upending Crane 11-9. victory over CM Lee (.417). He also posted Tuesday's high TPA and won an extra \$100.00.

Allen Hopkins (.933) never missed a shot while overpowering Bill Dunsmore (.700) 11-2.

In his first major event, rookie Tom Kennedy (.839) blanked veteran Terry Bell (.593) 11-0.

In one of the best played matches by both players, Mike LeBron shot a .900 yet lost to David Howard (.888) 9-11. While still ahead 9-8, Lebron was afforded just two safeties.

Eighteen year old John Archer (.841) impressed many during his 11-3 victory over Jim Mataya (.721).

During the unusual first rack of the Mike LeBron (.821) and Larry Hubbart (.782) match, only two balls were pocketed after twenty turns at the table. LeBron then made a game winning combination and promptly made the nine on the break. He never turned back defeating Hubbart 11-7.

For the first five racks after losing the lag to Bob Hunter (.825), Ray Martin's (.813) participation in the match was limited to racking. The spread was too much to overcome as Hunter defeated Martin 11-9.

Buddy Hall (.938) missed just one ball in his 11-1

"Everything for the Pool Player"

TOWNE BILLIARD

264 E. Blackwell Street Dover, N.J. 07801

Billiard Supply Store 201-366-9829 Call or write for consumer brochure Allen Hopkins (.800) never had a chance as Mike LeBron (.939) pocketed every ball attempted in his 11-2 trouncing.

After fourteen racks, David Carver (.747) still maintained a comfortable lead of 9-5 over Bill Incardona (.816). Yet for the next six racks, Incardona controlled the table preventing Carver from pocketing a single ball. He was afforded just three safeties and two kicks. Incardona won 11-9.

David Howard (.939) held JM Flowers (.519) scoreless while running out ten of his eleven opportunities.

How are they breaking? Earl Strickland (.878) and Jose Parica (.807) collectively made a ball on the break without scratching eighteen of the session's nineteen break shots. Strickland won 11-8.

In a contest with the most exciting finish of the tournament, Jimmy Reid (.833) held a 10-5 lead over Jose Parica (.830). A scratch by Reid then allowed Parica to reach six. While ahead 10-6, a kick by Reid still didn't seem critical. It was. From that point, Parica ran out the session to win 11-10.

(continued on page 20)

#	Name S	core	Avg.	11		Name	Scor	re	Avg.	11		Name	Sco	ore	Avg.	11	1	Name	Sco	re	Avg.
G.	OPENING RO Loder Mathews	10 4	(.809) (.774)·		R. K.	Ambrose Dumser Davenpor Carver	4 t 11	4 (.789) .707) .833) .764)		D.) B.	DiLibert Bollman Williams Incardon		10 (11 (.781 .762 .796		J. <u>L0</u>	Archer Mataya DSERS (33	Srd-48	3 (th.	Section 1
В. 3) G.	MacDonald Eubanks Spaeth Williams	9 11	(.733) (.692) (.802) (.787)		s. T.	Guzman Bell Mizerak	11	1 (.794) .688) .887)) JM L.	Flowers Schwartz Howard		11 (7 (.748	60	J.) J.	Mathews Mataya Reid Butera	1	0 (1 (.812) .800) .819) .829)
J.	Willingham Reid	10	(.688)	27)	в.	Kennedy Hunter Martin	11	1 (.763) .825) .813)	49) J.	LeBron Parica Kelleher		11 (.900 .800	01	J.	Guzman Balukas	1	8 (.838) .788)
s.	Bollman Odom DiLiberto	4	(.898) (.689) (.888)	28)	L.	Butera Swanson	11	1 (.864) .739)	50) E.	Strickla Showalte	and .	11 (62	R.	Guest Ambrose McCrary	1	0 (.778
7) 8.	Balukas Williams Staton	11 6	(.786) (.786) (.688)	29)	м.	Mataya Gulyassy SERS (49	1 6	6 (.826) .758)		T.) D.	Reyes Kirton Lane		3 (11 (.877	64	L.) D.	Hubbart Medina Casanzi	1	8 (1 (.778 .888 .798
R.	Incardona Guest Schwartz	3	(.925) (.725) (.797)		в.	Mathews Eubanks Reid	7	7 (.827) .746) .875)	53) J.	Casanzio Rempe McCrary		11 (.673 .930 .689	65	Τ.	Cooper Kirton Hall		5 (.780
R. 10) JM	Badami Flowers	5 11	(.592) (.835) (.845)		Е. J.	Williams Balukas	5 6	6 (1 (.767) .792)	1	Τ.	Sigel Smith		0 (.875	67	м.) в.	Showalt Kellehe	er er 1	2 (.683
1) D.	Crane Howard Vickery	11	(.852) (.661)	33)	R.	Odom Guest Staton	11	1 (.552) .815) .734)		R.	Davenpor Ambrose Mizerak		9 (11 (.854 .811 .859	68) M.	Maryo LeBron Hopkins	1	1 (.778 .939
L.	LeBron Hubbart	7	(.821) (.782)		R.	Crane Badami		1 (.880)	57) в.	Guzman Hunter Butera		11 (.806, .904	69) L. B.	Schwart Opsahl	z 1	1 (.835
D.	Kelleher Medina Parica	8 11	(.836) (.859) (.870)		н.	Hubbart Vickery Medina	4	4 (.861) .745) .793)							1.	(con	tinued	on pa	ge	17)
15) M.	Jones Showalter Cooper	11	(.550) (.704) (.654)		R. В.	Jones Hall Lee	1	1 (.827) .938) .417)							100 C	100.00	ate			
16) E. B.	Reyes Hall	11 7	(.833) (.797)	38)	м.	Maryo Orlandi	1.	1 (.852)			Tr A UNIQ						Tap Ette v		1	
CM	Kirton Lee Casanzio	8	(.670) (.696) (.869)		8.	Hopkins Dunsmore Carver	9	21	.933) .700) .737)		1	OVE MOST	EN	23	D SH	ING	POC	COLO	R 5 OU	т.	
G. 19) D.	Orlandi Lane	4 11	(.763) (.831)		R. T.	Dumser Kennedy	1	5 (1 (.702) .839)			ONE H KICKS, KIS BANKS, ON	SES, E PO	CAR	OMS, T, KISS	CURVE	S, OI	RIGINAL, N OPOSITIO	N SHOT	ry, rs.	
20) J.	Maryo McCrary Dunsmore	11	(.790) (.837) (.791)	42)	R.	Bell Martin Swanson	11	1 (.593) .861) .787)		_	SEND CHI MONEY O	ECK (OR R	S4 VHS	99	5 IN BET/	CLUDES P	OSTAGI NDLINC	E	-
A. 22) M.	Rempe Hopkins Sigel Opsahl	5 11	(. 925) (.796) (.857) (.732)		C. L. G.	MacDona. Loder Spaeth Willing	ld 1.	1 (8 (1 (.779) .775) .879) .643)			44 TI LEARN T BEST TI LOOSE LEA	HE	SET	UPS	AND	PH	ION AVA	F POO	L E.	
1 Acres			том с	UE F	REF an	ILLIA PAIR SE by cue)	RVI						ILED ISE	YOL	ST OF I TO I	30 B MISS	ASI A P		T CAN		
	(303) 457				pc	stom Ma Hustler O YOUR	Cue:		s		0							STAGE I		AID	



A Huebler custom cue

will be made exactly to your specs, will be shipped within 60 days, will improve your game, will hit balls perfectly, and will probably save you money.

That's all.

Call or write Huebler Industries, P.O. Box 514, Linn, Missouri 65051 (314) 897-3692

Total Performance Average (TPA) RAK'M UP CLASSIC Rankings

If you reviewed the scores on page four, you probably noticed a number in parentheses to the right of each score. It was called the Accu-Stats Average. It is actually another name for Total Performance Average. That number reflects the player's ability for a single session. What follows are the overall tournament averages for each contestant.

#	NAME	TPA	#	NAME	TPA	#	NAME	TPA
1.	Mike Sigel	.896	21.	Dick Lane	.818	41.	Jay Swanson	.764
2.	Buddy Hall	.894	22.	Sammy Guzman	.817	42.	JM Flowers	.759
3.	Allen Hopkins	.884	23.	Mark Maryo	.810	43.	Bill Dunsmore	.757
4.	Efren Reyes	.878	24.	Jimmy Reid	.810	44.	Randy Jones	.750
5.	Jim Rempe	.875	25.	Dave Bollman	.808	45.	David Carver	.749
6.	Ray Martin	.868	26.	Larry Hubbart	.806	46.	Gene Cooper	.738
7.	Steve Mizerak	.868	27.	Mike Gulyassy	.805	47.	Kyle Willingham	.734
8.	Earl Strickland	.867	28.	Bob Williams	.803	48.	James McCrary	.731
9.	Kim Davenport	.859	29.	Jim Mataya	.793	49.	Bubba Eubanks	.713
10.	Gary Spaeth	.856	30.	Tom Kennedy	.791	50.	Bill Staton	.712
11.	Mike LeBron	.851	31.	Jean Balukas	.789	51.	Rick Dumser	.705
12.	Wade Crane	.850	32.	Chris MacDonald	.788	52.	Bob Opsahl	.705
13.	David Howard	.847	33.	Grady Mathews	.788	53.	Howard Vickery	.702
14.	Danny Medina	.846	34.	Larry Schwartz	.787	54.	Guido Orlandi	.701
15.	Danny DiLiberto	.843	35.	Ralph Guest	.786	55.	Mark Showalter	.689
16.	John Archer	.843	36.	Bill Kelleher	.784	56.	Terry Bell	.663
17.	Lou Butera	.839	37.	Richie Ambrose	.779	57.	CM Lee	.647
18.	Jose Parica	.837	38.	Eric Williams	.779	58.	Tom Kirton	.621
19.	Bill Incardona	.834	39.	Ron Casanzio	.773	59.	Sammy Odom	.607
20.	Bob Hunter	.826	40.	Lenny Loder	.766		Ray Badami Tom Smith	.542

ACCU-FACT

The Rak'm Up Classic produced 27 .900's, 10 wire matches, and 3 shutouts.

Top Ten Plays

A TPA of .900 or more is regarded as exception play. What follows are the ten best plays for the Rak'm Up Classic:

- (.953) Ray Martin vs. Lane
 (.950) Buddy Hall vs. Howard
 (.949) Danny DiLiberto vs. Reyes
 (.940) Buddy Hall vs. Hunter
 (.939) Mike LeBron vs. Hopkins
 (.939) David Howard vs. Flowers
 (.938) Buddy Hall vs. Lee
 (.936) Earl Strickland vs. DiLiberto
 (.933) Allen Hopkins vs.
- Dunsmore
- 10. (.932) Gary Spaeth vs. Medina

Mali Billiard Gues made in the Ques Made in the

Two-piece billiard cues with the features and quality found only in other cues costing much, much more.

Write or call for brochures and information

The Henry W.T. Mall & Co. Inc. 257 Park Ave. South New York, N.Y., 10010, U.S.A.

Phone: (212) 475-4960 Toll Free: (800) 223-6468 TWX: (710) 581-5522

Just Part Of The JOBA TRADING Line-Up Of Top Quality Products



0		-	4.1	
Col	11	m	h	a
~ ~ ~ ~	-		~	

Performance Rankings

Rak'm Up

TOTAL PERFORMANCE | KICK PERFORMANCE

#	NAME	GAMES	BALLS MADE	ERRORS	TPA
1.	Mike Sigel	121	658	76	.896
2.	Buddy Hall	162	875	104	.894
3.	Allen Hopkins	29	122	16	.884
4.	Efren Reyes	114	511	71	.878
5.	Jim Rempe	69	301	43	.875
6.	Ray Martin	104	475	72	.868
7.	Steve Mizerak	109	420	64	.868
8.	Earl Strickland	124	540	83	.867
9.	Kim Davenport	98	415	68	.859
10.	Gary Spaeth	88	380	64	.856

(Rak'm Up Classic Average = .812)

BREAK PERFORMANCE (MINIMUM BREAKS = 20)

+	NAME	GAMES	BREAK SHOTS	W/O	MADE SCR. BPA	#	NAME	OPPOR- TUNITIES	RUN OUTS	PCT.
1.	Gene Cooper	53	26	21	.808	1.	Allen Hopkins	20	16	80.0
2.	Ron Casanzio	52	27	21	.778	2.	Mike Sigel	105	78	74.3
3.	Chris MacDonald	98	51	37	.725	3.	Efren Reyes	88	62	70.5
4.	Bob Williams	77	40	29	.725	4.	Earl Strickland	104	71	68.3
5.	Gary Spaeth	88	50	35	.700	5.	Steve Mizerak	81	55	67.9
6.	Tom Kennedy	58	33	23	.697	6.	Buddy Hall	151	102	67.5
7.	Bob Hunter	71	35	24	.686	7.	Kim Davenport	81	52	64.2
8.	Jean Balukas	51	25	17	.680	8.	Danny Medina	74	47	63.5
9.	Jose Parica	104	58	39	.672	9.	Ray Martin	93	59	63.4
0.	Lou Butera	52	24	16	.667	10.	Jim Rempe	59	37	62.7
	LKak'm lin ()ac	SIC A	verage	= .58	52)		(Rak'm Up Class	ic Averag	ge = 53.7)
	(Rak'm Up Clas						DOCITIC		DODO	
	M	ISS	ES		•		POSITIO			3
	(PER 100	BALLS BALLS	S POC	KETED SHOTS			(PER 100 BA	BALLS	KETED) POSITION	
<u>#</u>	(PER 100 NAME	BALLS BALLS BAL	S POC	KETED SHOTS MISSED	AVG	<u>#</u>	(PER 100 BA	BALLS MADE	KETED) POSITION ERRORS	AVG
	(PER 100 NAME Allen Hopkins	BALLS BALLS BAI MAI	ES POC LLS S DE N	KETED SHOTS SHSSED	AVG 2.5		(PER 100 BA NAME Allen Hopkins	ALLS POC BALLS MADE 122	KETED) POSITION ERRORS	<u>AVG</u> 2.5
2.	(PER 100 NAME Allen Hopkins Jim Rempe	BALLS BALS BA	ES POC LLS S DE P	KETED SHOTS MISSED 3 12	AVG 2.5 4.0	2.	(PER 100 BA NAME Allen Hopkins Mike Sigel	ALLS POC BALLS MADE 122 658	KETED) POSITION ERRORS	AVG 2.5 3.6
2. 3.	(PER 100 NAME Allen Hopkins Jim Rempe Steve Mizerak	BALLS BALS BA	ES POC LLS S DE N 22 01 20	KETED SHOTS	AVG 2.5 4.0 4.0	2.3.	(PER 100 BA NAME Allen Hopkins Mike Sigel Earl Strickland	ALLS POC BALLS MADE 122 658 540	KETED) POSITION ERRORS	AVG 2.5 3.6 3.7
2. 3. 4.	(PER 100 NAME Allen Hopkins Jim Rempe Steve Mizerak Mike Sigel	BALLS BALLS BAI MAI 12 30 42 65	ES POC LLS S DE P 22 01 20 58	KETED SHOTS SHOTS SED 3 12 17 30	AVG 2.5 4.0 4.0 4.6	2. 3. 4.	(PER 100 BA NAME Allen Hopkins Mike Sigel Earl Strickland Buddy Hall	LLS POC BALLS MADE 122 658 540 875	KETED) POSITION ERRORS 3 24 20 34	AVG 2.5 3.6 3.7 3.9
2. 3. 4. 5.	(PER 100 NAME Allen Hopkins Jim Rempe Steve Mizerak Mike Sigel Buddy Hall	BALLS BALS BA	ES POC LLS S DE N 22 01 20 58 75	KETED SHOTS SHOTS SED 3 12 17 30 40	AVG 2.5 4.0 4.0	2. 3. 4. 5.	(PER 100 BA NAME Allen Hopkins Mike Sigel Earl Strickland Buddy Hall Wade Crane	LLS POC BALLS MADE 122 658 540 875 472	KETED) POSITION ERRORS 3 24 20 34 19	AVG 2.5 3.6 3.7 3.9 4.0
2. 3. 4. 5. 6.	(PER 100 NAME Allen Hopkins Jim Rempe Steve Mizerak Mike Sigel Buddy Hall Ray Martin	JSS BALLS BALLS BAI MAT 12 30 42 65 87	ES POC LLS S DE M 22 01 20 58 75	KETED SHOTS SHOTS SED 3 12 17 30	AVG 2.5 4.0 4.0 4.6 4.6	2. 3. 4. 5. 6.	(PER 100 BA NAME Allen Hopkins Mike Sigel Earl Strickland Buddy Hall Wade Crane Danny Medina	ALLS POC BALLS MADE 122 658 540 875 472 352	KETED) POSITION ERRORS 3 24 20 34	AVG 2.5 3.6 3.7 3.9 4.0 4.3
2. 3. 4. 5. 6. 7.	(PER 100 NAME Allen Hopkins Jim Rempe Steve Mizerak Mike Sigel Buddy Hall	USS BALLS BALLS BAI MAI 12 30 42 65 87 47	ES POC LLS S DE M 22 01 20 58 75 75 11	KETED SHOTS 11SSED 3 12 17 30 40 24	AVG 2.5 4.0 4.0 4.6 4.6 5.1	2. 3. 4. 5. 6. 7.	(PER 100 BA NAME Allen Hopkins Mike Sigel Earl Strickland Buddy Hall Wade Crane Danny Medina Kim Davenport	LLS POC BALLS MADE 122 658 540 875 472	KETED) POSITION ERRORS 3 24 20 34 19 15 15 18	AVG 2.5 3.6 3.7 3.9 4.0 4.3 4.3
2. 3. 4. 5. 6. 7. 8.	(PER 100 NAME Allen Hopkins Jim Rempe Steve Mizerak Mike Sigel Buddy Hall Ray Martin Efren Reyes	JSS BALLS BALLS BAI MAI 12 30 42 65 87 47 51	ES POC LLS S DE N 22 01 20 58 75 11 30	KETED SHOTS 11SSED 3 12 17 30 40 24 27	AVG 2.5 4.0 4.0 4.6 4.6 5.1 5.3	2. 3. 4. 5. 6. 7. 8.	(PER 100 BA NAME Allen Hopkins Mike Sigel Earl Strickland Buddy Hall Wade Crane Danny Medina	LLS POC BALLS MADE 122 658 540 875 472 352 415	KETED) POSITION ERRORS 3 24 20 34 19 15	AVG 2.5 3.6 3.7 3.9 4.0

	(MINIMUM	KICKS	= 15)		
+	NAME	GAMES	KICKS	GOOD	KPA
1.	Steve Mizerak	109	37	35	.946
2.	Chris MacDonald	98	30	28	.933
3.	Bob Hunter	71	23	21	.913
4.	Tom Kennedy	58	21	19	.905
5.	JM Flowers	66	20	18	.900
6.	Grady Mathews	70	28	25	.893
7.	Ray Martin	104	26	23	.885
8.	Jose Parica	104	34	30	.882
9.	Ron Casanzio	52	17	15	.882
10.	Larry Hubbart	52	15	13	.867
	(Rak'm Up Clas	sic Ave	erage =	.803)	

RUN OUT **OPPORTUNITIES**

# NAME	GAMES	SHOTS	W/O SCR.		#	NAME	TUNITIES	OUTS	PCT.
1. Gene Cooper	53	26	21	.808	1.	Allen Hopkins	20	16	80.0
2. Ron Casanzio	52	27	21	.778		Mike Sigel	105	78	74.3
3. Chris MacDonald	1 98	51	37	.725	3.	Efren Reyes	88	62	70.5
4. Bob Williams	77	40	29	.725	4.	Earl Strickland	104	71	68.3
5. Gary Spaeth	88	50	35	.700	5.	Steve Mizerak	81	55	67.9
6. Tom Kennedy	58	33	23	.697	6.	Buddy Hall	151	102	67.5
7. Bob Hunter	71	35	24	.686	7.	Kim Davenport	81	52	64.2
8. Jean Balukas	51	25	17	.680	8.	Danny Medina	74	47	63.5
9. Jose Parica	104	58	39	.672	9.	Ray Martin	93	59	63.4
0. Lou Butera	52	24	16	.667	10.	Jim Rempe	59	37	62.7
and second se	iss	ES				POSITIO			3
	BALL	SES S POC	KETED) SHOTS MISSED	AVG	<u>+</u>	POSITIO			
(PER 100	BALLS BALLS BAI	SES S POC	KETED) SHOTS	AVG 2.5	<u>#</u> 1.	POSITIO (PER 100 BA	BALLS	KETED) POSITION	AVG 2.5
(PER 100 # NAME	BALLS BALLS BAI MAI	S POC	KETED) SHOTS MISSED			POSITIO (PER 100 BA	DN ER LLS POC BALLS MADE	ERRORS	AVG 2.5
(PER 100 # NAME 1. Allen Hopkins	BALLS BALLS BAI MAI	SES S POC LLS S DE N 22	KETED) SHOTS MISSED	2.5	2.	POSITIO (PER 100 BA NAME Allen Hopkins	DALLS POC BALLS MADE	KETED) POSITION ERRORS	AVG 2.5 3.6
(PER 100 # NAME 1. Allen Hopkins 2. Jim Rempe	BALLS BALS BA	SES S POC LLS S DE M 22 01	KETED) SHOTS MISSED 3 12	2.5	2. 3.	POSITIO (PER 100 BA NAME Allen Hopkins Mike Sigel	DALLS POC BALLS MADE	KETED) POSITION ERRORS	AVG 2.5 3.6 3.7
(PER 100 # NAME 1. Allen Hopkins 2. Jim Rempe 3. Steve Mizerak	BALLS BALLS BAI MAI	SES SPOC LLS S DE N 22 01 20	KETED) SHOTS MISSED 3 12 17	2.5 4.0 4.0	2. 3. 4.	POSITIO (PER 100 BA NAME Allen Hopkins Mike Sigel Earl Strickland	ALLS POC BALLS MADE 122 658 540	KETED) POSITION ERRORS	AVG 2.5 3.6 3.7 3.9
(PER 100 # NAME 1. Allen Hopkins 2. Jim Rempe 3. Steve Mizerak 4. Mike Sigel	ISS BALLS BALLS BAI MAI 12 30 42 65 87	SES S POC LLS S DE M 22 01 20 58	KETED) SHOTS	2.5 4.0 4.0 4.6	2. 3. 4. 5.	POSITIO (PER 100 BA NAME Allen Hopkins Mike Sigel Earl Strickland Buddy Hall	ALLS POC BALLS POC BALLS 1 MADE 122 658 540 875	KETED) POSITION ERRORS	AVG 2.5 3.6 3.7 3.9 4.0
(PER 100 # NAME 1. Allen Hopkins 2. Jim Rempe 3. Steve Mizerak 4. Mike Sigel 5. Buddy Hall	ISS BALLS BALLS BAI MAI 12 30 42 65 87 47	SES SPOC LLS S DE N 22 01 20 58 75	KETED) SHOTS	2.5 4.0 4.0 4.6 4.6	2. 3. 4. 5. 6.	POSITIO (PER 100 BA NAME Allen Hopkins Mike Sigel Earl Strickland Buddy Hall Wade Crane	DN ER LLS POC BALLS MADE 122 658 540 875 472	KETED) POSITION ERRORS 3 24 20 34 19	AVG 2.5 3.6 3.7 3.9 4.0 4.3
(PER 100 # NAME 1. Allen Hopkins 2. Jim Rempe 3. Steve Mizerak 4. Mike Sigel 5. Buddy Hall 6. Ray Martin	ISS BALLS BALLS BAIL BAI MAI 12 30 42 65 87 47 51	S POC LLS S DE M 22 01 20 58 75 75	KETED) SHOTS 11SSED 3 12 17 30 40 24	2.5 4.0 4.0 4.6 4.6 5.1	2. 3. 4. 5. 6. 7.	POSITIO (PER 100 BA NAME Allen Hopkins Mike Sigel Earl Strickland Buddy Hall Wade Crane Danny Medina	ALLS POC BALLS POC BALLS MADE 122 658 540 875 472 352	KETED) POSITION ERRORS 3 24 20 34 19 15	AVG
(PER 100 # NAME 1. Allen Hopkins 2. Jim Rempe 3. Steve Mizerak 4. Mike Sigel 5. Buddy Hall 6. Ray Martin 7. Efren Reyes	ISS BALLS BALLS BAI MAI 12 30 42 65 87 47 57 28	SES S POC LLS S DE M 22 01 20 58 75 75 11	KETED) SHOTS 11SSED 3 12 17 30 40 24 27	2.5 4.0 4.0 4.6 4.6 5.1 5.3	2. 3. 4. 5. 6. 7. 8.	POSITIO (PER 100 BA NAME Allen Hopkins Mike Sigel Earl Strickland Buddy Hall Wade Crane Danny Medina Kim Davenport	ALLS POC BALLS POC BALLS MADE 122 658 540 875 472 352 415	KETED) POSITION ERRORS 3 24 20 34 19 15 15 18	AVG 2.5 3.6 3.7 3.9 4.0 4.3 4.3 4.3
(PER 100 # NAME 1. Allen Hopkins 2. Jim Rempe 3. Steve Mizerak 4. Mike Sigel 5. Buddy Hall 6. Ray Martin 7. Efren Reyes 8. Mike LeBron	ISS BALLS BALLS BAI MAI 12 30 42 65 87 42 65 87 42 65 87 42 65 87 42 65 87 42 65 87 42 65 87 42 65 87 42 57 28 23 add 52	S POC LLS S DE N 22 01 20 58 75 75 11 80 39 40	KETED) SHOTS 11SSED 3 12 17 30 40 24 27 15 14 35	2.5 4.0 4.0 4.6 4.6 5.1 5.3 5.4 5.9	2. 3. 4. 5. 6. 7. 8. 9.	POSITIO (PER 100 BA NAME Allen Hopkins Mike Sigel Earl Strickland Buddy Hall Wade Crane Danny Medina Kim Davenport Efren Reyes	ALLS POC BALLS POC BALLS MADE 122 658 540 875 472 352 415 511 380 420	KETED) POSITION ERRORS 3 24 20 34 19 15 18 23 18 23 18 20	AVG 2.5 3.6 3.7 3.9 4.0 4.3 4.3 4.5 4.5 4.7 4.8

RAK'M UP CLASSIC Averages

Run out from the break: 18 Run out after making a ball on the break: 30% Run out with ball in hand: 64%

Ball made on the break: 64% Nine ball made on the break: 1.9% Scratch on the break: 9.6% Scratch while going for position: 1.4%

* * * THE WINNING COMBINATION OF * YOUR ABILITY & * McDERMOTT QUALITY!

McMagic is a reflection of Jim McDermott's years of wizardry in the billiard industry. His magical formula has produced a cue with unexcelled beauty, performance, durability and value.





OUR MAGICAL FORMULA CONSISTS OF:

- * 26 models to choose from, with a price range to fit any budget.
- Wood to wood joint, for a solid hit and feel, like a one-piece cue.
- Finest and most durable finish in the billiard industry.
- * Choice of wraps nylon, Irish linen, cork, or calf skin leather.

- * Many options are available to meet your personal preferences.
- * Fibre ferrule hits like ivory, but does not crack or chip.
- * Choose from 5 different stains at no extra charge.
- * You specify the weight and shaft diameter on each cue you order.



100% American Made

GET McMAGIC FROM A McDERMOTT DEALER NEAR YOU!



W186 N7137 MARCY ROAD MENOMONEE FALLS, WI 53051-4998 PHONE 414/251-4090

Rak'm Up Classic

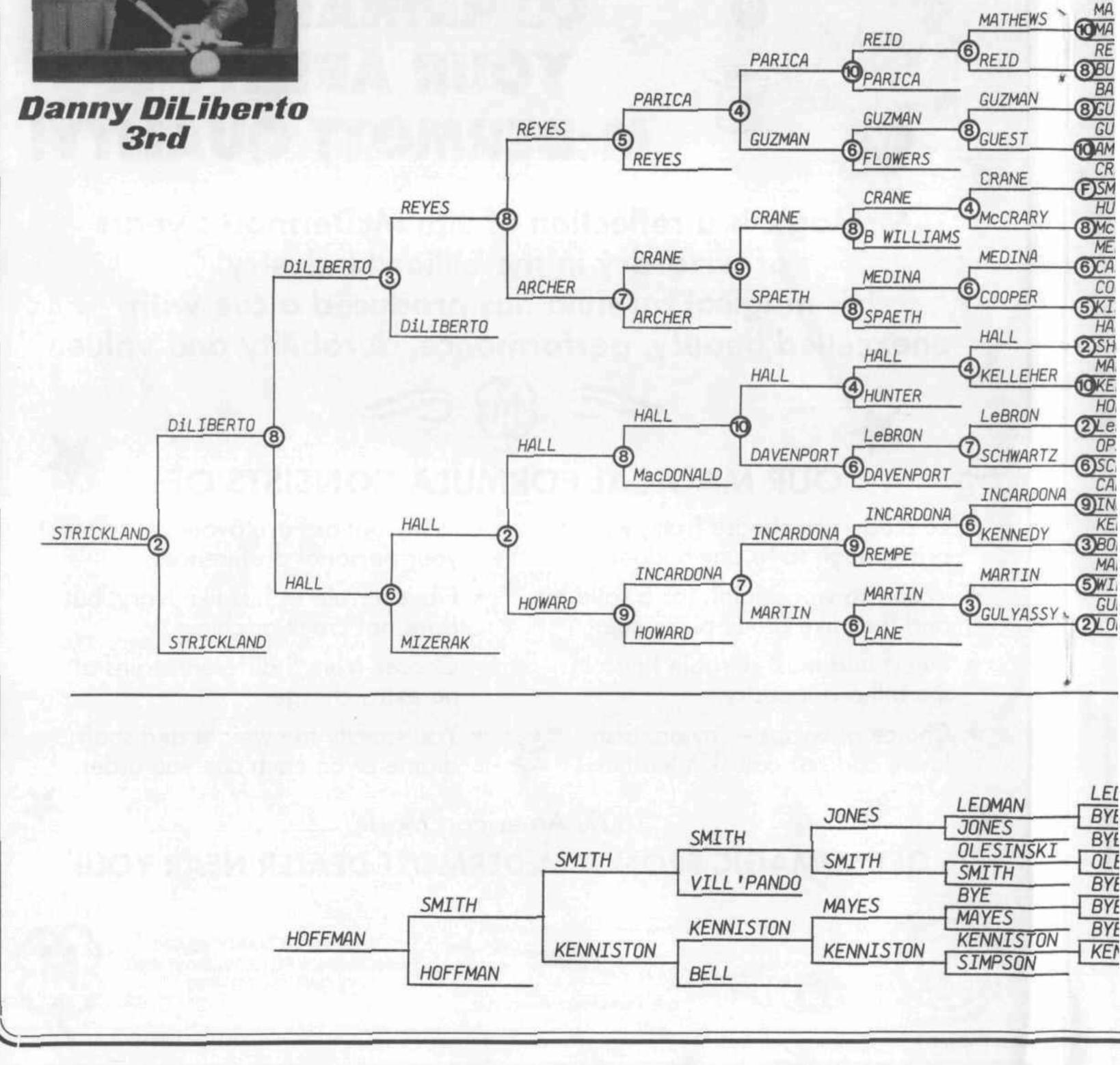
FLOW Ch

MATHEWS

Below are the double elimination flow charts for the men's and women's divisions of the Rak'm Up Classic. The bold center line separates the winners' bracket from the losers' bracket. The names bordering the center



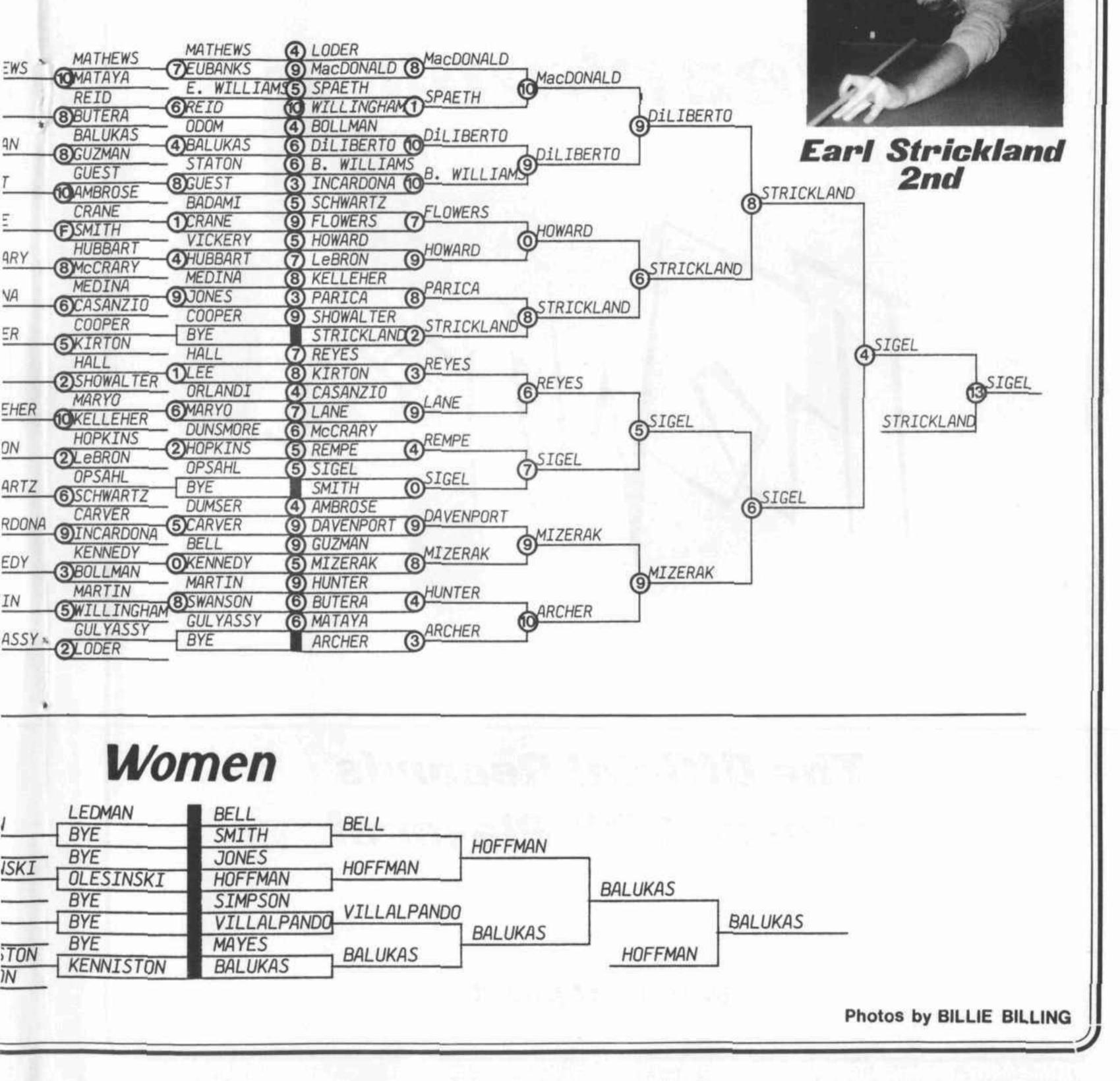
3rd



V CHARTS

line represent the results of the first round of play. The small numbers throughout the men's chart represent the loser's score for that session. For example, MacDonald defeated Eubanks 11-9, then defeated Loder 11-8.

Men



Columbia

The 1986 9-Ball Yearbook

The Official Records of over 600 Players!

(see next page)

ACCU-STATS 204 Eagle Rock Avenue Roseland, New Jersey 07068 (201)226-5429

Vol. 3, No. 1 - The Rak'm Up Classic Columbia, South Carolina

Publisher-Editor Circulation Manager Field Coordinator Patrick Fleming Fran McKee Dennis McGimpsey

Rak'm Up Tournament Staff:

Host Site	Sheraton Inn
Promoter	Bob Opsahl
Tournament Directo	r Patrick Fleming

Copyright ©1987, by Accu-Stats. All rights reserved. Except as permitted under the United States Copyright Act of 1976, no part of this publication may be reproduced in any form or by any means, without the written permission of the publisher.

What's Next?

The Bowling Green Open 9-Ball Championship scheduled for March 24-28, 1987 is the next major tournament to be given Accu-Stats statistical coverage. Player/Promoter Jimmy Hodges is juicing up the pot with \$6,000 and is limiting

1986 Yearbook

Once again, a bona fide yearbook showing the statistical results of its professional players is now available. Listed are the records of the 602 players who have participated in the twelve major 9-ball tournaments of 1986. The 9-ball yearbook, called "The Wire" is housed in a three ring D-binder and is packed with over 400 pages of information.

- TOURNAMENT RESULTS Displays results of every major 9-ball tournament listing names, money winnings, won/lost record, and columns showing how each player placed in each tournament. It's similar to page 19 of our previous (Vol 2, No 6) issue. (approx. 20 pages)
- LINE HISTORY REPORTS A record of each player, listed alphabetically, showing the results of each session played. Each line includes date, opponent, event, score, break avg., kick avg., TPA, and opponent's TPA. (approx. 375 pages)
- PERFORMANCE AVERAGES Displays thirteen statistical categories ranking the top 100 players in each category. (approx. 26 pages)
- 4. SESSIONS WON/LOST This section sorts players according to their won/lost record. (approx. 10 pages)
- 5. WOMEN'S STATS Displays major tournament results in money winning order, alphabetical order, and won/lost record order. (approx. 7 pages)
- 1985 RESULTS Displayed the same as section 1, with complete results of the 361 tournament

the field to the first sixty-four entrants. The PBA sanctioned event is directed by Joe Kerr of Joker Promotions. For more details on the event before it happens, call 502-782-3740.	 players of 1985. (approx. 15 pages) 7. SCORESHEETS - Accu-Stats scoresheets and instructions. (approx. 7 pages) This one-of-a-kind volume is just \$99.00 and is only available through Accu-Stats. To order, send check, money order, Master Card, or Visa to: Accu-Stats, 204 Eagle Rock Avenue, Roseland, NJ 07068. 				
	ion Form Accu-Stats subscriber One Year For Only \$15.00				
Card #Exp. Da Signature					
Name	Master Card				
AddressState					
Please specify quantity and si					
Accu-Stats 204 Eagle Rock Avenue	and, New Jersey 07068 201-838-7089				



PROFESS	SIONAL
BIILLA	and the second
ASSOCI	ATION
133001	ATION

Tour Point Rankings

ST. LOUIS, MD - The Board of Directors of the Professional Billiards Association (PBA) has approved a system of awarding points to professional pool players competing in all PBA sanctioned events. The number of points awarded for each event is determined by the total purse for that event. The PBA Tour Points system is the designated method of determining official PBA player rankings. The Tour Points rankings award points to the top 24 finishers in each PBA sanctioned event. The Tour Points ranking will be updated for the prior 12 month period.

	# NAME	PRIZE	TOUR POINTS	#	NAME	PRIZE	TOUR POINTS
11111111222222222233	 MICHAEL SIGEL NICK VARNER ALLEN HOPKINS JOSE PARICA EFREN REYES DAVID HOWARD EARL STRICKLAND DANNY MEDINA BUDDY HALL DAVE BOLLMAN JIM REMPE WADE CRANE MIKE LEBRON KIM DAVENPORT GRADY MATHEWS STEVE MIZERAK LAWRENCE HUBBART JAY SWANSON ROBERT WILLIAMS HOWARD VICKERY BILL INCARDONA TERRY BELL JIMMY REID RAY MARTIN MIKE GULYASSY KEITH MCCREADY DANNY DILIBERTO PAT FLEMING MIKE ZUGLAN DICK LANE CHRIS MACDONALD SAMMY JONES 	\$73,934 32,155 26,777 20,973 30,142 23,321 15,084 9,598 36,580 10,964 9,557 10,326 5,807 10,326 5,813 9,5580 10,326 5,813 9,5580 10,326 5,813 9,5580 10,326 5,813 9,5580 10,326 5,813 9,5580 10,326 5,813 9,5580 10,326 5,813 9,5580 10,326 5,813 9,5580 10,326 5,813 9,5580 10,326 5,987 10,326 5,987 10,326 5,987 10,326 5,987 10,326 5,987 10,326 5,987 10,326 5,987 10,326 5,987 10,326 5,988 5,987 5,580 10,326 5,977 10,326 5,977 10,326 5,978 10,326 5,978 10,326 5,979 5,580 10,326 5,979 5,580 10,326 5,979 5,580 5,977 10,326 5,977 10,326 5,977 10,326 5,977 10,326 5,975	454 419 3566320 21759711812059 99154227195097 15112059 9915427719 550975440 4038	333344444444444555555555556666666666666	SCOTT KITTO ROBERT HUNTER DAVID FAVOR JEFFREY CARTER TOM BROWN LENNY LODER LOUIE ROBERTS DANNY JONES RONALD ALLEN PAUL BRIENZA JIMMY MATAYA JR. HARRIS DALLAS WEST DAVID RHODES DAN SWEET WARREN COSTANZO RICHARD GEILER JASPER FLOWERS	\$2,088 2,700 3,460 2,943 1,391 2,760 1,055 1,605 1,605 1,648 1,055 1,200 1,125 1,250 1,125 1,250 1,125 1,250 1,125 1,250 1,125 1,250 1,125 1,250 1,155 1,250 1,155 1,250 1,155 1,250 1,155 1,500 1,555 1,550 1,555 1,550 1,555	3764309422197776552221119999887666633333

ACCU-STATS Advertising Rates

Open Rate	2-3 Issues	4–6 Issues	7–12 Issues
\$200.00	\$175.00	\$150.00	\$125.00
120.00	105.00	90.00	75.00
70.00	61.25	52.50	43.75
40.00	35.00	30.00	25.00
	Rate \$200.00 120.00 70.00	RateIssues\$200.00\$175.00120.00105.0070.0061.25	RateIssuesIssues\$200.00\$175.00\$150.00120.00105.0090.0070.0061.2552.50

IN THE MONEY

FLORIDA (1/2-3/1/87)- With four more events yet to be staged, The 1987 Florida 9-Ball Circuit coordinated by Corinne Hoffman has proven itself to be very successful. The universal format is: race to nine, double elimination, nine foot pool tables. The in-the-money results for the first four events with a minimum of \$1000 first place follows:

Corner Pocket Classic

ORLANDO, FL (1/3-4/87) Ron Driscoll, Corner Pocket Billiards Entry: \$100, Added: \$500

	NAME	PRIZE	NAME		PRIZE
lst	Mike Sigel	\$1,200	5th-6th		
2nd	Bobby Williams	600	Scott	Townsend	225
3rd	Steve Mizerak	450	Jimmy	Reid	225
4th	Danny DiLiberto	350			

Suncoast Open

NAME

SEMINOLE, FL (2/14-15/87) (MEN'S DIVISION) CM Lee, CM's Place Entry: \$100, Added: \$500

PRIZE

NAME

Florida Open

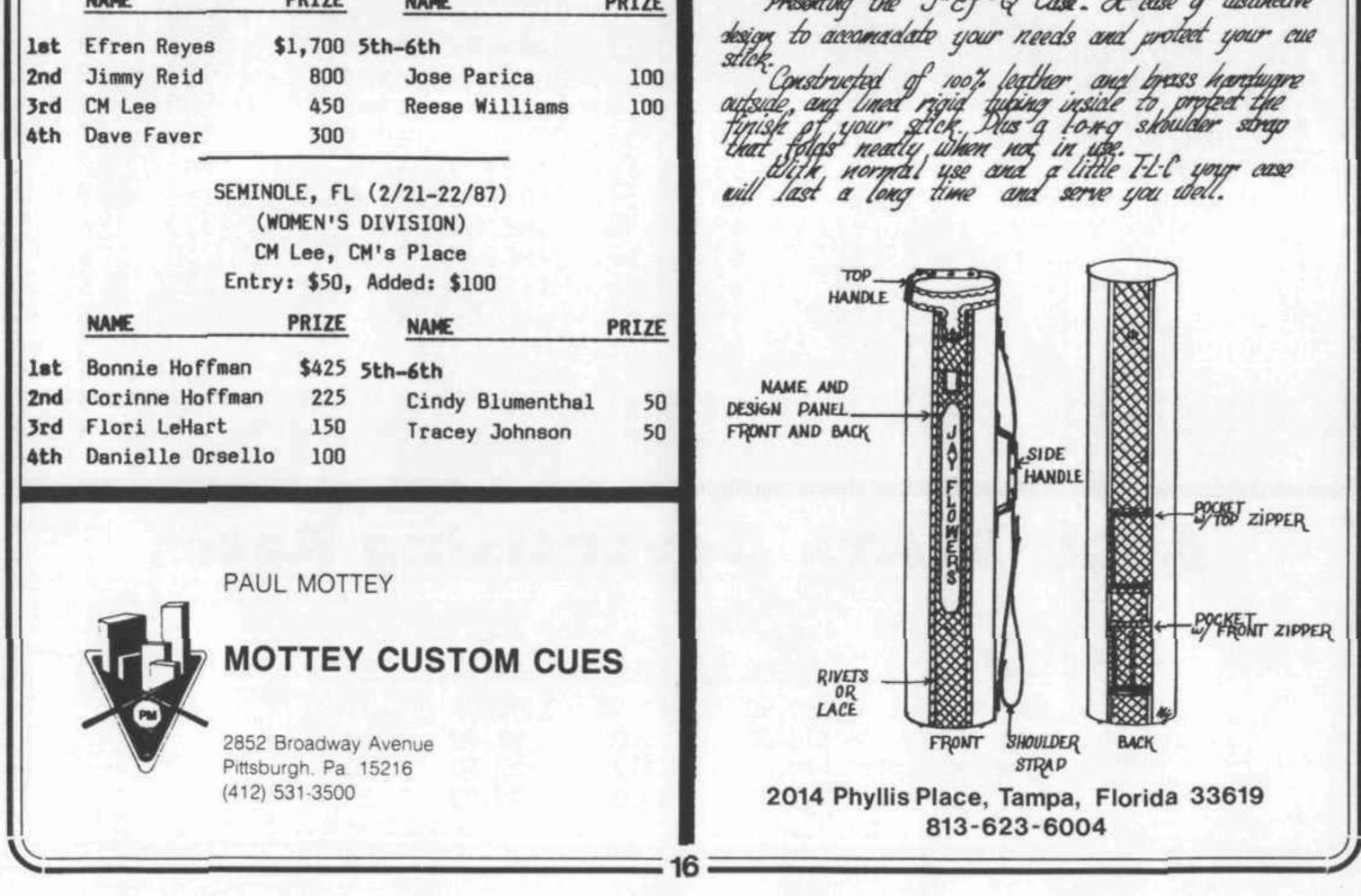
MELBOURNE, FL (1/17-18/87) Pete Ohman, John Daughtridge, Golden Cue Entry: \$135, Added: \$600

NAME	PRIZE	NAME	PRIZE
Mike Sigel	\$2,184	5th-6th	
Wade Crane	1,092	Carlos Vieria	327
Reese Williams	655	Dennis Searing	327
John DiToro	437	7th-8th	
		Steve Mizerak	218
		Tom Kennedy	218
	Mike Sigel Wade Crane Reese Williams	Mike Sigel \$2,184 Wade Crane 1,092 Reese Williams 655	Mike Sigel \$2,184 5th-6th Wade Crane 1,092 Carlos Vieria Reese Williams 655 Dennis Searing John DiToro 437 7th-8th Steve Mizerak

Citrus Open

TAMPA, FL (2/28-3/1/87) Vince Mortellaro, Baker's Billiards Entry: \$100, Added: \$500

	NAME	PRIZE	NAME	PRIZE
lst	Efren Reyes	\$1,500	5th-6th	
2nd	Jose Parica	700	Rafael Martinez	100
3rd	Steve Cook	500	Javier Franco	100
4th	George Brunt	300		



PRIZE

Columbia	Scor	es	Rak'm Up	Sigel
	(continued from	page 4)		(continued from page 3)
# Name	Score Avg.	Name	Score Avg.	
70) B. Incardona) R. Martir D. Lane	n 11 (.953 6 (.833	
D. Carver 71) T. Kennedy	9 (.747) 11 (.841)		3th-16th)	Fleming was employed as the tournament director, t event was sanctioned by both the PBA and the WP
D. Bollman	- /) J. Parica		
72) R. Martin	11 (.872)	S. Guzman	method for the second	dood the mon radio of orotony the homen of herer
K. Willingha 73) M. Gulyassy	m 5 (.681) 99) W. Crane G. Spaeth		a nave navenet distributed and a second set was been a trade attended.
L. Loder	2 1 1501) B. Hall		eleven. The scandard dress code demanded for a not
LOSERS (25th		K. Davenp		- Crone was stratery denoted to doo in part to t
74) J. Reid	11 110007) B. Incard	1999 A. 1997 A.	"unnecessarily delayed due to a flagrant violati
G. Mathews	6 (.723)	R. Martin WINNERS'	7 (.810 BRACKET	of the dress code", a one game penalty would
75) S. Guzman R. Guest	11 (.800) 8 (.791) 102) D. DiLibe	erto 11 (.803) imposed! No penalties were imposed.
76) W. Crane	11 (.885)	C. MacDor	Stretuperti I-e. Recordenser	The cournament room housed four Ganuy pool tabl
J. McCrary) E. Strick D. Howard	cland 11 (.812 d 6 (.735	COACTED AICH GLUHITCO LOGTHUNGHE TOOD CTOCH.
77) D. Medina G. Cooper	11 (.847) 6 (.788) 104) M. Sigel		cloth and balls were supplied by Joba Trading th
78) B. Hall	11 (.864)	E. Reyes) providing excertenc conditions for excertenc pra
B. Kelleher) S. Mizera		toble Designed and built by lab (poob) they up
79) M. LeBron	11 (.865)	J. Archei		sold before the event began with an order for mo
L. Schwartz	7 (.821) 11 (.798) 106) E. Reyes	<u>9th-12th)</u> 11 (.902	to be built. A pool table was set up in the atri
80) B. Incardona T. Kennedy		J. Parica) of the hotel and used for exhibitions, special
81) R. Martin	11 (.901) 107) J. Archei		
M. Gulyassy		W. Crane		to openhing before their acteb
WINNERS' BR) B. Hall C. MacDor	111 A 11	
82) C. MacDonald G. Spaeth) D. Howard		Columbia had never before been exposed
83) D. DiLiberto	and the second second	B. Incard	Security Security 1	Media coverage was more than anticipated thanks
B. Williams	9 (.787)		(7th-8th)	the efforts of public relations man Barry Dubow. T
84) D. Howard JM Flowers	11 (.939) 110 0 (.519)	 E. Reyes J. Archei 		evening sessions as expected drew the large
85) E. Stricklan) B. Hall		crowds, but Friday night posed an unforese
J. Parica	8 (.807)	D. Howard	2 (.607	anobiom l'anositu anoudo tensed the statt to ot
	11 (.924) 6 (.818)	WINNERS		standing room!
D. Lane 87) M. Sigel	11 (.903)	D. Dilibe	kland 11 (.829 erto 8 (.800	
J. Rempe	7 / 0771) M. Sigel	er sons i ser Alissense	need-states, for the first time and with mu
88) S. Mizerak	11 (.887)	S. Mizera	ak 6 (.867	
K. Davenport	11 (017)		(5th-6th)	(continued on page 20)
89) J. Archer B. Hunter	11 (.817) 10 (.758) 114) D. DiLibe E. Reyes	erto 11 (.949 3 (.737	
LOSERS (17th	24461	b) B. Hall	in the second seco	Lesses J DL J H
90] J. Parica	11 (.830)	S. Mizera		
J. Reid	10 (.833)	LOSER	(4th)	cue repairs
91) S. Guzman JM Flowers	11 (.894) 6 (.778) 116		erto 11 (.859) Bang
92) W. Crane	11 (.865)	B. Hall WINNERS	8 (.811 ' BRACKET	
B. Willimas	8 (.851)) M. Sigel		The Pro Shop
93) G. Spaeth	11 (.932)	E. Strick	kland 4 (.806	
D. Medina 94) B. Hall	8 (.863) 11 (. 940)	LOSER	(3rd)	Next Tour Stops: Toledo, OH (amateur) 3/8-15/87
B. Hunter	4 (.837) 118		kland 11 (.936	
95) K. Davenport		D. DiLibe		Classic Cup 4/6-12/87 Tara Open 4/24-26/87
M. LeBron	6 (.826)	and the second s	VALS	
96) B. Incardona J. Rempe	11 (.872) 119 9 (.784)) M. Sigel	15 (.889 cland 13 (.895	1401 Dodtord Dd 2005-R Houston LX //034

# NAME	AVG.	PRIZE	13) M. Kenniston V. Paski 14) P. Ledman	9 (.685) 5 (.690) 9 (.732)	HAMPO
lst Jean Balukas		850.00	B. Hoffman	8 (.717)	NO
2nd Peg Ledman		200.00	15) J. Balukas	9 (.951)	
3rd Lori Shampo		750.00	K. Simpson	2 (.591)	HOF PAS
4th Robin Bell	(.783)	500.00	16) R. Bell	9 (.811)	COX SHAMPO PASKI HOFFMAN
5th-6th	1 1011		L. Shampo LOSERS (9th-12	8 (.771)	AN
Mary Kennist		300.00	and the second	Santa Darra	
Bonnie Hoffm	nan (.683)	300.00	17) B. Hoffman L. Smith	9 (.684) 4 (.586)	
7th-8th	1		18) V. Paski	9 (.687)	THE ANALYSICS
Leanne Cox	(.671)		A. Mayes	4 (.517)	N I I I I I I I I I I I I I I I I I I I
Vicki Paski	(.668)		19) L. Shampo	9 (.833)	AN O N
9th-12th	1 (75)		LJ Jones	2 (.660)	
Laura Smith	(.675)		20) L. Cox	9 (.728)	
Loree Jon Jo			K. Simpson	2 (.579)	MICS
Kelly Simpso			LOSERS (7th-8	th)	TH ARY
Anne Mayes	(.546)		21) B. Hoffman	9 (.706)	DV 20
13th-16th	1		V. Paski	7 (.691)	
Ewa Mataya	(.667)		22) L. Shampo	9 (.712)	
Becky Edward			L. Cox	5 (.593)	NA N
Kay Sangrant	t (.471)		WINNERS' BRAC	VET	<u> </u>
			HATTING DIVICI	NE I	
Pamela Tussi	ing (.380)		23) P. Ledman	9 (.706)	MAN WAN
Pamela Tussi The entire event was	ing (.380) Accu-Statted and prod	uced the			AMAN AAN IKAS
Pamela Tussi	ing (.380) Accu-Statted and prod	uced the	23) P. Ledman M. Kenniston 24) J. Balukas	9 (.706) 8 (.755) 9 (.926)	MAN HESTON
Pamela Tussi The entire event was	ing (.380) Accu-Statted and prod t follow:		 23) P. Ledman M. Kenniston 24) J. Balukas R. Bell 	9 (.706) 8 (.755) 9 (.926) 5 (.817)	MAN LEI MAN LEI MAN LEI MAN BAL
Pamela Tussi The entire event was statistical results that	ing (.380) Accu-Statted and prod	VERAGES	23) P. Ledman M. Kenniston 24) J. Balukas R. Bell LOSERS (5th-6)	9 (.706) 8 (.755) 9 (.926) 5 (.817) th)	MAN LEDMA MAN LEDMA MAN BALUK
Pamela Tussi The entire event was statistical results that TPA AVERAGES NAME	Ing (.380) Accu-Statted and prod t follow: <u>TPA</u> <u>OPENING R</u>	VERAGES OUND 9 (.673)	<pre>23) P. Ledman M. Kenniston 24) J. Balukas R. Bell LOSERS (5th-6) 25) R. Bell</pre>	9 (.706) 8 (.755) 9 (.926) 5 (.817) <u>th)</u> 9 (.775)	AAN MAN ISON IKAS BALUKAS BELL BELL
Pamela Tussi The entire event was statistical results that TPA AVERAGES NAME I. Jean Balukas	Ing (.380) Accu-Statted and prod t follow: <u>TPA</u> .905 1) M. Kennistor	VERAGES	<pre>23) P. Ledman M. Kenniston 24) J. Balukas R. Bell LOSERS (5th-6) 25) R. Bell B. Hoffman</pre>	9 (.706) 8 (.755) 9 (.926) 5 (.817) <u>5 (.817)</u> 9 (.775) 5 (.567)	AMAN MAN IMAN IMAN ISON IKAS BALUKAS BELL BELL
Pamela Tussi The entire event was statistical results that TPA AVERAGES NAME I. Jean Balukas Robin Bell	Accu-Statted and prod t follow: <u>TPA</u> .905 .783 .752 .380) Accu-Statted and prod SCORES & A <u>OPENING RI</u> 1) M. Kennistor L. Cox 2) V. Paski	VERAGES OUND 9 (.673) 5 (.587) 9 (.613)	<pre>23) P. Ledman M. Kenniston 24) J. Balukas R. Bell LOSERS (5th-6) 25) R. Bell B. Hoffman 26) L. Shampo M. Kennister</pre>	9 (.706) 8 (.755) 9 (.926) 5 (.817) <u>5 (.817)</u> 9 (.775) 5 (.567) 9 (.764)	
Pamela Tussi The entire event was statistical results that TPA AVERAGES NAME I. Jean Balukas Robin Bell Lori Shampo	Accu-Statted and prod t follow: <u>TPA</u> .905 .783 .752 709 .380) Accu-Statted and prod SCORES & A <u>OPENING RU</u> 1) M. Kenniston L. Cox 2) V. Paski K. Sangrant	VERAGES OUND 9 (.673) 5 (.587) 9 (.613) 3 (.500)	<pre>23) P. Ledman M. Kenniston 24) J. Balukas R. Bell LOSERS (5th-6) 25) R. Bell B. Hoffman 26) L. Shampo M. Kenniston</pre>	9 (.706) 8 (.755) 9 (.926) 5 (.817) <u>5 (.817)</u> 9 (.775) 5 (.567) 9 (.764) 2 (.585)	
Pamela Tussi The entire event was statistical results that TPA AVERAGES NAME NAME Jean Balukas Robin Bell Lori Shampo Lori Shampo Peg Ledman	Ing (.380) Accu-Statted and prod t follow: <u>TPA</u> .905 .783 .752 .709 .709 .01 3) B. Hoffman	VERAGES OUND 9 (.673) 5 (.587) 9 (.613) 3 (.500) 9 (.697)	23) P. Ledman M. Kenniston 24) J. Balukas R. Bell LOSERS (5th-6) 25) R. Bell B. Hoffman 26) L. Shampo M. Kenniston LOSER (4th)	9 (.706) 8 (.755) 9 (.926) 5 (.817) <u>5 (.817)</u> 9 (.775) 5 (.567) 9 (.764) 2 (.585)	
Pamela Tussi The entire event was statistical results that TPA AVERAGES NAME I. Jean Balukas Robin Bell Lori Shampo Lori Shampo Peg Ledman Mary Kenniston	Accu-Statted and prod Accu-Statted and prod t follow: <u>TPA</u> .905 .783 .752 .709 .691 .691 .691 .691 .783 .752 .709 .691 .0000 .000 .00	VERAGES OUND 9 (.673) 5 (.587) 9 (.613) 3 (.500) 9 (.697) 2 (.627)	<pre>23) P. Ledman M. Kenniston 24) J. Balukas R. Bell LOSERS (5th-6) 25) R. Bell B. Hoffman 26) L. Shampo M. Kenniston LOSER (4th) 27) L. Shampo</pre>	9 (.706) 8 (.755) 9 (.926) 5 (.817) 5 (.817) 5 (.567) 9 (.775) 5 (.567) 9 (.764) 2 (.585) 9 (.740)	
Pamela Tussi The entire event was statistical results that TPA AVERAGES NAME . Jean Balukas . Robin Bell . Lori Shampo . Peg Ledman . Mary Kenniston . Bonnie Hoffman	Accu-Statted and prod Accu-Statted and prod t follow: <u>TPA</u> <u>SCORES & A</u> <u>OPENING R</u> <u>1) M. Kennistor</u> <u>1) V. Paski</u> <u>1) M. Kennistor</u> <u>1) V. Paski</u> <u>1) S. Hoffman</u> <u>1) Jones</u> <u>1) Jones</u> <u>1) A. Ledman</u>	VERAGES OUND 9 (.673) 5 (.587) 9 (.613) 3 (.500) 9 (.697) 2 (.627) 9 (.636)	<pre>23) P. Ledman M. Kenniston 24) J. Balukas R. Bell LOSERS (5th-6) 25) R. Bell B. Hoffman 26) L. Shampo M. Kenniston LOSER (4th) 27) L. Shampo R. Bell</pre>	9 (.706) 8 (.755) 9 (.926) 5 (.817) 5 (.817) 5 (.567) 9 (.775) 5 (.567) 9 (.764) 2 (.585) 9 (.740) 7 (.649)	
Pamela Tussi The entire event was statistical results that TPA AVERAGES NAME . Jean Balukas . Robin Bell . Lori Shampo . Peg Ledman . Peg Ledman . Mary Kenniston . Bonnie Hoffman . Laura Smith	Accu-Statted and prod Accu-Statted and prod t follow: <u>TPA</u> <u>SCORES & A</u> <u>OPENING R</u> <u>1) M. Kennistor</u> <u>1) M. Kennistor</u> <u>1) M. Kennistor</u> <u>1) V. Paski</u> <u>1) M. Sangrant</u> <u>1) B. Hoffman</u> <u>1) Jones</u> <u>1) D. Ledman</u> <u>1) P. Ledman</u> <u>500</u>	VERAGES OUND 9 (.673) 5 (.587) 9 (.613) 3 (.500) 9 (.697) 2 (.627) 9 (.636) 8 (.620)	23) P. Ledman M. Kenniston 24) J. Balukas R. Bell LOSERS (5th-6) 25) R. Bell B. Hoffman 26) L. Shampo M. Kenniston LOSER (4th) 27) L. Shampo R. Bell WINNERS' BRACK	9 (.706) 8 (.755) 9 (.926) 5 (.817) 5 (.817) 5 (.567) 9 (.775) 5 (.567) 9 (.764) 2 (.585) 9 (.740) 7 (.649) (ET	
Pamela Tussi The entire event was statistical results that TPA AVERAGES NAME Jean Balukas Robin Bell Lori Shampo Deg Ledman Mary Kenniston Mary Kenniston Bonnie Hoffman Laura Smith Laura Smith Leanne Cox	Accu-Statted and prod t follow: <u>TPA</u> <u>SCORES & A</u> <u>OPENING Ri</u> <u>905</u> <u>1) M. Kennistor</u> <u>5083</u> <u>691</u> <u>691</u> <u>691</u> <u>691</u> <u>691</u> <u>675</u> <u>683</u> <u>675</u> <u>671</u> <u>5) K. Simpson</u>	VERAGES OUND 9 (.673) 5 (.587) 9 (.613) 3 (.500) 9 (.697) 2 (.627) 9 (.636) 8 (.620) 9 (.718)	23) P. Ledman M. Kenniston 24) J. Balukas R. Bell LOSERS (5th-6 25) R. Bell B. Hoffman 26) L. Shampo M. Kenniston LOSER (4th) 27) L. Shampo R. Bell WINNERS' BRACK 28) J. Balukas	9 (.706) 8 (.755) 9 (.926) 5 (.817) 5 (.817) 5 (.567) 9 (.764) 2 (.585) 9 (.740) 7 (.649) <u>(ET</u> 9 (.924)	S BALUKAS BA
Pamela Tussi The entire event was statistical results that TPA AVERAGES NAME Jean Balukas Robin Bell Lori Shampo Peg Ledman Mary Kenniston Mary Kenniston Bonnie Hoffman Laura Smith Laura Smith Laura Smith Leanne Cox Vicki Paski	Accu-Statted and prod Accu-Statted and prod t follow: <u>TPA</u> <u>SCORES & A</u> <u>OPENING R</u> <u>1) M. Kennistor</u> <u>1) Jones</u> <u>1) Jones</u> <u>1) M. Ledman</u> <u>1) M. Ledman</u> <u>1) M. Ledman</u> <u>1) M. Simpson</u> <u>1) M. Simpson</u> <u>1) M. Simpson</u> <u>1) M. Simpson</u>	VERAGES OUND 9 (.673) 5 (.587) 9 (.613) 3 (.500) 9 (.697) 2 (.627) 9 (.636) 8 (.620) 9 (.718) 7 (.731)	23) P. Ledman M. Kenniston 24) J. Balukas R. Bell LOSERS (5th-6) 25) R. Bell B. Hoffman 26) L. Shampo M. Kenniston LOSER (4th) 27) L. Shampo R. Bell WINNERS' BRACK 28) J. Balukas P. Ledman	9 (.706) 8 (.755) 9 (.926) 5 (.817) 5 (.817) 5 (.567) 9 (.775) 5 (.567) 9 (.764) 2 (.585) 9 (.740) 7 (.649) (<u>ET</u> 9 (.924) 1 (.680)	S BALUKAS LEI
Pamela Tussi The entire event was statistical results that TPA AVERAGES NAME I. Jean Balukas Robin Bell Lori Shampo Peg Ledman Mary Kenniston Mary Kenniston Mary Kenniston Bonnie Hoffman Laura Smith Leanne Cox Vicki Paski Ewa Mataya	Accu-Statted and prod Accu-Statted and prod t follow: <u>TPA</u> <u>SCORES & A</u> <u>OPENING R</u> <u>905</u> <u>1)</u> M. Kenniston <u>1)</u> M. Kenn	VERAGES OUND 9 (.673) 5 (.587) 9 (.613) 3 (.500) 9 (.697) 2 (.627) 9 (.636) 8 (.620) 9 (.718) 7 (.731) 9 (.857)	23) P. Ledman M. Kenniston 24) J. Balukas R. Bell LOSERS (5th-6 25) R. Bell B. Hoffman 26) L. Shampo M. Kenniston LOSER (4th) 27) L. Shampo R. Bell WINNERS' BRACK 28) J. Balukas P. Ledman LOSER (3rd)	9 (.706) 8 (.755) 9 (.926) 5 (.817) <u>5 (.817)</u> 9 (.775) 5 (.567) 9 (.764) 2 (.585) 9 (.740) 7 (.649) <u>(ET</u> 9 (.924) 1 (.680)	S BALUKAS LEDMAN
Pamela Tussi The entire event was statistical results that TPA AVERAGES NAME NAME NAME NAME NAME NAME NAME NAME	Accu-Statted and prod t follow: TPA .905 .783 .752 .783 .752 .709 .691 .691 .683 .675 .683 .675 .667 .668 .667 .654 .380) SCORES & A <u>OPENING R</u> 1) M. Kenniston L. Cox 2) V. Paski K. Sangrant .1) B. Hoffman LJ Jones 4) P. Ledman E. Mataya 5) K. Simpson B. Edwards .601 .601 .602 .603 .703	VERAGES OUND 9 (.673) 5 (.587) 9 (.613) 3 (.500) 9 (.697) 2 (.627) 9 (.636) 8 (.620) 9 (.718) 7 (.731) 9 (.857) 2 (.500)	23) P. Ledman M. Kenniston 24) J. Balukas R. Bell LOSERS (5th-6) 25) R. Bell B. Hoffman 26) L. Shampo M. Kenniston LOSER (4th) 27) L. Shampo R. Bell WINNERS' BRACK 28) J. Balukas P. Ledman LOSER (3rd) 29) P. Ledman	9 (.706) 8 (.755) 9 (.926) 5 (.817) <u>5 (.817)</u> 9 (.775) 5 (.567) 9 (.764) 2 (.585) 9 (.740) 7 (.649) <u>(ET</u> 9 (.924) 1 (.680) 9 (.765)	S BALUKAS LEDMAN
Pamela Tussi The entire event was statistical results that TPA AVERAGES NAME NAME NAME S. Jean Balukas Robin Bell Lori Shampo Deg Ledman Mary Kenniston Mary Kenniston Mary Kenniston Mary Kenniston Laura Smith Leanne Cox Vicki Paski Ewa Mataya LJ Jones Kelly Simpson	Ing (.380) Accu-Statted and prode t follow: TPA SCORES & A OPENING R .905 .905 .905 .783 .783 .752 .783 .752 .783 .752 .769 .691 .691 .675 .683 .675 .675 .671 .671 .671 .668 .667 .667 .667 .654 .654 .652 .7) R. Bell	VERAGES OUND 9 (.673) 5 (.587) 9 (.613) 3 (.500) 9 (.697) 2 (.627) 9 (.636) 8 (.620) 9 (.718) 7 (.731) 9 (.857) 2 (.500) 9 (.877)	23) P. Ledman M. Kenniston 24) J. Balukas R. Bell LOSERS (5th-6) 25) R. Bell B. Hoffman 26) L. Shampo M. Kenniston LOSER (4th) 27) L. Shampo R. Bell <u>WINNERS' BRAC</u> 28) J. Balukas P. Ledman LOSER (3rd) 29) P. Ledman L. Shampo	9 (.706) 8 (.755) 9 (.926) 5 (.817) <u>5 (.817)</u> 9 (.775) 5 (.567) 9 (.764) 2 (.585) 9 (.740) 7 (.649) <u>(ET</u> 9 (.924) 1 (.680)	S BALUKAS LEDMAN
Pamela Tussi The entire event was statistical results that TPA AVERAGES NAME NAME NAME NAME NAME NAME Nang Balukas Robin Bell Lori Shampo Peg Ledman Mary Kenniston Bonnie Hoffman Laura Smith Leanne Cox Nicki Paski Leanne Cox Nicki Paski Ewa Mataya LJ Jones Kelly Simpson Becky Edwards	Accu-Statted and prod Accu-Statted and prod t follow: <u>TPA</u> <u>SCORES & A</u> <u>OPENING R</u> 1) M. Kenniston L. Cox 1) M. Kenniston L. Cox 2) V. Paski K. Sangrant 3) B. Hoffman LJ Jones 4) P. Ledman E. Mataya 5) K. Simpson B. Edwards 667 5) K. Simpson B. Edwards 667 668 667 668 667 668 667 7) R. Bell P. Tussing	VERAGES OUND 9 (.673) 5 (.587) 9 (.613) 3 (.500) 9 (.697) 2 (.627) 9 (.636) 8 (.620) 9 (.718) 7 (.731) 9 (.857) 2 (.500) 9 (.877) 0 (.318)	23) P. Ledman M. Kenniston 24) J. Balukas R. Bell LOSERS (5th-6 25) R. Bell B. Hoffman 26) L. Shampo M. Kenniston LOSER (4th) 27) L. Shampo R. Bell WINNERS' BRACK 28) J. Balukas P. Ledman LOSER (3rd) 29) P. Ledman L. Shampo FINALS	9 (.706) 8 (.755) 9 (.926) 5 (.817) <u>5 (.817)</u> 9 (.775) 5 (.567) 9 (.764) 2 (.585) 9 (.740) 7 (.649) <u>(.740)</u> 7 (.649) <u>(.740)</u> 7 (.649) 9 (.765) 7 (.736)	TON LEDMAN BALUKAS BALUKAS LEDMAN LEDMAN
Pamela Tussi The entire event was statistical results that TPA AVERAGES NAME I. Jean Balukas Robin Bell Lori Shampo Reg Ledman Reg Ledman Mary Kenniston Bonnie Hoffman Laura Smith Laura Smith Leanne Cox Vicki Paski Ewa Mataya LJ Jones Kelly Simpson Becky Edwards Anne Mayes	Accu-Statted and prod t follow: TPA .905 .783 .752 .783 .752 .709 .691 .691 .691 .675 .683 .675 .683 .675 .668 .667 .671 .675 .668 .667 .671 .668 .667 .671 .668 .667 .671 .668 .667 .671 .668 .667 .671 .675 .668 .667 .671 .675 .668 .667 .671 .675 .668 .667 .671 .675 .668 .667 .671 .675 .675 .668 .667 .671 .675 .668 .667 .671 .675 .668 .667 .671 .675 .668 .667 .671 .709 .675 .668 .667 .709 .675 .671 .675 .668 .667 .671 .675 .668 .667 .671 .675 .675 .668 .667 .671 .675 .675 .675 .668 .671 .708 .675 .675 .675 .675 .675 .708 .675 .708 .709 .70	VERAGES OUND 9 (.673) 5 (.587) 9 (.613) 3 (.500) 9 (.697) 2 (.627) 9 (.636) 8 (.620) 9 (.718) 7 (.731) 9 (.857) 2 (.500) 9 (.877)	23) P. Ledman M. Kenniston 24) J. Balukas R. Bell LOSERS (5th-61 25) R. Bell B. Hoffman 26) L. Shampo M. Kenniston LOSER (4th) 27) L. Shampo R. Bell WINNERS' BRACK 28) J. Balukas P. Ledman LOSER (3rd) 29) P. Ledman L. Shampo <u>FINALS</u> 30) J. Balukas	9 (.706) 8 (.755) 9 (.926) 5 (.817) <u>5 (.817)</u> 9 (.775) 5 (.567) 9 (.764) 2 (.585) 9 (.740) 7 (.649) <u>ET</u> 9 (.740) 7 (.649) <u>9 (.765)</u> 7 (.736) 9 (.861)	TON LEDMAN BALUKAS BALUKAS LEDMAN BALUKI
Pamela Tussi The entire event was statistical results that TPA AVERAGES NAME NAME NAME NAME NAME NAME Nang Balukas Robin Bell Lori Shampo Peg Ledman Mary Kenniston Bonnie Hoffman Laura Smith Leanne Cox Nicki Paski Leanne Cox Nicki Paski Ewa Mataya LJ Jones Kelly Simpson Becky Edwards	Ing (.380) Accu-Statted and product follow: TPA SCORES & A OPENING R .905 1) M. Kenniston L. Cox .905 1) M. Kenniston L. Cox .783 .752 .783 .752 .709 .691 .691 .691 .691 .691 .675 .683 .661 .667 .668 .667 .668 .667 .667 .668 .667 .5) K. Simpson B. Edwards .654 .654 .652 .7) R. Bell .632 .7) R. Bell .632 .546	VERAGES OUND 9 (.673) 5 (.587) 9 (.613) 3 (.500) 9 (.697) 2 (.627) 9 (.636) 8 (.620) 9 (.718) 7 (.731) 9 (.857) 2 (.500) 9 (.877) 0 (.318) 9 (.759)	23) P. Ledman M. Kenniston 24) J. Balukas R. Bell LOSERS (5th-6 25) R. Bell B. Hoffman 26) L. Shampo M. Kenniston LOSER (4th) 27) L. Shampo R. Bell WINNERS' BRACK 28) J. Balukas P. Ledman LOSER (3rd) 29) P. Ledman L. Shampo FINALS	9 (.706) 8 (.755) 9 (.926) 5 (.817) <u>5 (.817)</u> 9 (.775) 5 (.567) 9 (.764) 2 (.585) 9 (.740) 7 (.649) <u>(.740)</u> 7 (.649) <u>(.740)</u> 7 (.649) 9 (.765) 7 (.736)	S BALUKAS LEDMAN

Bal	lukas Dis Field Ag		ces		LEDMAN	Cleveland Open
EASTLAKE, OH (1/16-18/	87)- The WPBA sanctio		LOSERS (13th-	16th)	5 8	pen
	directed by Joe Kerr w		9) L. Smith		EDMAN	
	of Eastlake. The \$2,500		P. Tussing	3 (.404)	AN PO	
	150 entry fee drew six	2	10) A. Mayes	9 (.573)		
	s ran through the sixte		B. Edwards	7 (.540)		-
double elimination	ield in her usual u	indefeated	11) LJ Jones	9 (.683)	BELL	SH
fashion. She won \$1,8	150 by defeating in race	s to nine	E. Mataya	4 (.728)	1	MP
	Simpson (2), Robin Bell		12) L. Cox K. Sangrant	9 (.755) 2 (.417)		0
	nd (2). Balukas shot an i	ncredible	WINNERS' BRA	a waaraa i		
three .900's including	a nearly perfect .951.		13) M. Kenniston		BE	x Is
# NAME	AVG.	PRIZE	V. Paski	5 (.690)	HOFF	SHAN
* MAME			14) P. Ledman	9 (.732)	FFMAN	AMPO
lst Jean Baluka		,850.00	B. Hoffman	8 (.717)	<	AMPO
2nd Peg Ledman	- 177, 17 - 11, 178, 179, 17, 17, 17, 17, 17, 17, 17, 17, 17, 17	,200.00	15) J. Balukas	9 (.951)		
3rd Lori Shampo		750.00	K. Simpson	2 (.591)	HOFFM	COX
4th Robin Bell	(.783)	500.00	16) R. Bell L. Shampo	9 (.811) 8 (.771)	HOFFMAN	MP
5th-6th Mary Kennis	ton (.691)	300.00	LOSERS (9th-)		AN	0
Bonnie Hoff		300.00	17) B. Hoffman	9 (.684)		
7th-8th	man (.00)/	200.00	L. Smith	4 (.586)	ELADZ	เม่นโม่ก
Leanne Cox	(.671)		18) V. Paski	9 (.687)	ASK	HAN MAR
Vicki Paski			A. Mayes	4 (.517)	FMAN FMAN	POSO
9th-12th			19) L. Shampo	9 (.833)	<	<
Laura Smith	(.675)		LJ Jones	2 (.660)	1'4'4	' Д 'Д
Loree Jon J	ones (.654)		20) L. Cox K. Simpson	9 (.728) 2 (.579)	SMILME	BEREE
Kelly Simps	on (.652)	1.00	LOSERS (7th-	and the second second	ITH	AVES
Anne Mayes	(.546)		21) B. Hoffman	9 (.706)	NG	ANN
13th-16th			V. Paski	7 (.691)		
Ewa Mataya			22) L. Shampo	9 (.712)		
Becky Edwar			L. Cox	5 (.593)	SHEBA	
Kay Sangran Pamela Tuss			WINNERS' BRA	Contraction of the local distance of the loc	A S	NAME AND
	Accu-Statted and prod	luced the	23) P. Ledman M. Kenniston	9 (.706) 8 (.755)	AS	AN STO
statistical results th			24) J. Balukas	9 (.926)		Ž
			R. Bell	5 (.817)	TRETR	
# NAME	TPA OPENING F		LOSERS (5th-	Sth)	BALU	KENNIS
			25) R. Bell	9 (.775)	BALUKAS	LEDMAN
1. Jean Balukas	.903 1. Cox	5 (.587)	B. Hoffman	5 (.567)		NO
2. Robin Bell	.783 .752 2) V. Paski K. Saporaot	9 (.613)		9 (.764)		
3. Lori Shampo 4. Peg Ledman	709		10000 / 444	2 (.585)	BALUKAS	ED
5. Mary Kenniston	.691 3) B. Hoffman LJ Jones	9 (.697)	27) L. Shampo		UKA	EDMAN
6. Bonnie Hoffman	603	9 (.636)	0 0011	9 (.740) 7 (.649)	S	
7. Laura Smith	.675 4) P. Ledman E. Mataya	8 (.620)	and the second second second	NACES OF A		
8. Leanne Cox	.671 5) K. Simpson		28) J. Balukas	9 (.924)	1	BA
9. Vicki Paski	.668 B. Edwards	7 (.731)		1 (.680)	LEDM	LUM
O. Ewa Mataya	.667 6) J. Balukas	9 (.857)	LOSER (3rd	1)	MA	AS
1. LJ Jones	.654 A. Mayes	2 (.500)	29) P. Ledman	9 (.765)	NP	1.632
2. Kelly Simpson	.652 7) R. Bell 632 P. Tussing	9 (.877) 0 (.318)	L. Shampo	7 (.736)		Eastlake,
3. Becky Edwards	.0.72	9 (.759)	FINALS		BALI	a
4. Anne Mayes	.546 ⁸⁾ L. Shampo L. Smith	6 (.702)	30) J. Balukas	9 (.861)	UKAS	œ,
5. Kay Sangrant 6. Pamela Tussing	.471 L. Smillen .380		P. Ledman	2 (.756)	S	PH

DEFINITIONS

ABBREVIATIONS

- BPA Break Performance Average
- KPA Kick Performance Average
- SPA Safety Performance Average
- TPA Total Performance Average

TERMS & EXPRESSIONS

- ACCU-STATS AVERAGE Same as TPA or TOTAL PERFORMANCE AVERAGE
- BALLS MADE Total balls pocketed
- BREAK The 9-ball break shot
- ERROR Any miss, scratch on the break, bad kick, bad safety, or bad position (see ERROR category)
- GAME One completed 9-ball rack
- GOOD BREAK A break shot in which a ball is made without scratching
- GOOD KICK A kick which results in a "good hit" (even if the cue ball scratches afterwards)
- GOOD SAFETY A safety after which the opponent fails to pocket a ball (excluding kick-ins)
- KICK A shot in which a player attempts to hit a ball that cannot be "seen" and requires either a rail first, masse' or jump shot to complete
- MAKEABLE SHOT A shot that is as easy or easier than a spot shot

- BAD KICK Occurs when a player attempts, but fails to make a good hit after being snookered
- BAD SAFETY Occurs when a player's opponent pockets a ball immediately after a safety (excluding kick-ins)
- BAD POSITION Occurs when inadequate position causes a player to leave the table (excluding immediately after the break shot)

STATISTICAL RANKINGS

- BREAK PERFORMANCE AVERAGE Reflects a player's ability to make a ball on the break without scratching
- KICK PERFORMANCE AVERAGE Reflects a player's ability to make a good hit when snookered
- RUN OUT OPPORTUNITIES Reflects a player's ability to run out the rack after pocketing at least one ball or approaching the table with a makeable shot
- SAFETY PERFORMANCE AVERAGE Reflects a player's ability to play a safety which prevents his opponent from pocketing a ball
- TOTAL PERFORMANCE AVERAGE A player's "batting average", considered are

OPPORTUNITY ~ Exists when a player makes an attempt to run out by pocketing at least one ball or approaching the table with a makeable shot POINTS - Number of balls pocketed POSITION ERROR - Same as BAD POSITION RUN OUT - Occurs any time the 9-ball is pocketed SAFETY - A shot in which a player's primary concern is defense SESSION - A race to a specified number of games SHOTS MISSED - See MISS SNOOKERED - A condition that exists when a player is unable to "see" the lowest ball on the table

ERRORS

MISS - Occurs when a player's primary concern is to pocket a ball that can be "seen", but fails to do so and is forced to leave the table SCRATCH ON THE BREAK - Occurs when a player scratches on the break, regardless of whether a ball is pocketed or not balls pocketed and errors

CALCULATIONS

BREAK PERFORMANCE AVERAGE OR BPA: Good breaks/Total breaks KICK PERFORMANCE AVERAGE OR KPA: Good kicks/Total kicks MISSES PER 100 BALLS POCKETED: (Misses x 100)/Balls pocketed

POSITION ERRORS PER 100 BALLS POCKETED:

(Position errors x 100)/Balls Pocketed RUN OUT OPPORTUNITIES:

Run outs/Opportunities RUN OUTS FROM THE BREAK:

Run outs from break/Breaks SAFETY PERFORMANCE AVERAGE OR SPA:

Good safeties/Total safeties SCRATCH ON THE BREAK:

(Scratches on break x 100)/Breaks TOTAL PERFORMANCE AVERAGE OR TPA:

Balls pocketed/(Balls pocketed + Errors)

ACCU-STATS 204 EAGLE ROCK AVENUE ROSELAND, NJ 07068

Address Correction Requested

Bulk Rate U.S. Postage PAID Roseland, NJ Permit #42

Upcoming Major Events

Date (1987)	Event's Title	City, State	Entry	Added	Phone
Mar. 24-28	Bowling Green Open	Bowling Green, KY	\$200.00	\$6,000	502-782-3740
Apr. 7-12 Apr.10-12	Classic Cup VI (Men) Classic Cup VI (Women)	St. Charles, IL St. Charles, IL	\$330.00 \$250.00	\$10,000 \$5,000	312-893-7828 312-893-7828
May 5-9	McDermott Masters (Men) McDermott Masters (Women)	Davenport, IA Davenport, IA	\$250.00 \$150.00	\$10,000 \$2,500	309-764-8008 309-764-8008
May 19-23	Charlotte Spring Open	Charlotte, NC	N/A	N/A	704-875-1007
May 26-31	Glass City Open (Men) Glass City Open (Women)	Toledo, OH Toledo, OH	\$300.00 \$200.00	\$10,000 \$5,000	216-376-0202 216-376-0202
June 3-7	Sands Regent Open	Reno, NV	\$300.00	\$20,000	800-648-3553
June 10-14	Los Angeles Invitational	Los Angeles, CA	\$500.00	\$18,000+	(Wait for details)
Aug. 29-Sep.	3 B.C. Open	Binghamton, NY	N/A	N/A	(Wait for details)
Nov. 2-7	U.S. Open	Norfolk, VA	N/A	N/A	(Wait for details)
Nov. 9-14	N.C. Fall 9-Ball Classic	Charlotte, NC	N/A	N/A	(Wait for details)
Nov. 16-21	Grand Shoot Out	Pidgeon Forge, TN	N/A	N/A	(Wait for details)
Dec. 2-6	Sands Regent Open	Reno, NV	\$300.00	\$20,000	800-648-3553

Dec. 2-6 Jan. 1988

Sands Regent Open Rak'm Up Classic

Reno, NV

Columbia, SC

N/A

\$20,000 800-648-3553 N/A

(Wait for details)

Sigel

(continued from page 17)

event. The matches were reviewed on TV by field coordinator Dennis McGimpsey and scored with the benefit of "fast forward". The ability to review critical situations several times made the video camera an outstanding tool.

Steve Simpson from Paris, Illinois entertained us with his uncanny knack for the "blow shot", his ability to play shots by blowing the cue ball out of his mouth instead of using a cue stick. Before the finals, Grady Mathews also delighted us with not only a fine pocket billiard exhibition but also with some magical fire-eating!

Jean Balukas played in both divisions yet fared much better in the women's. She defeated Kenniston, Mayes, Villalpando, and Hoffman twice. Seventeen year old Bonnie Hoffman was outstanding. She defeated Olesenski, Jones, Bell, and Smith. Her two losses were against Balukas.

Notable Matches

(continued from page 3)

Buddy Hall (.940) proved that you can shoot a near perfect set without running two racks in a row. Hall pocketed 94 balls and committed six errors computing a .940 TPA much to the chagrin of victim Bob Hunter (.837). Hall won 11-4.

Ray Martin (.953) posted the tournament high TPA for a single session as both he and his opponent Dick Lane (.833) never missed a ball. Martin won an extra \$100 for his achievement and the match 11-6.

In spite of a 0-6 disadvantage against Chris MacDonald (.787), Buddy Hall (.919) won the next eight games and eventually the match 11-8.

Buddy Hall (.950) won Friday's bonus \$100 while crushing David Howard (.607) 11-2.

Danny DiLiberto (.949) outplayed Efren Reyes (.737) in a near perfect match with both players missing only one ball apiece. DiLiberto won the match 11-3 and Saturday's \$100 bonus.